
A balcony garden and a neighborhood vandal

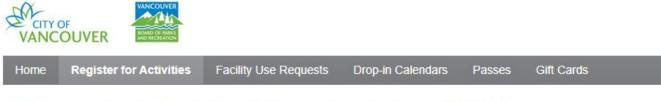
A story of how a hobby was had and a nemesis was made

UBC CSGSA UDLS Talk Baraa Orabi 2022-09-16





← → C 🔒 ca.apm.activecommunities.com/vancouver/Activity_Search									Ŀ	🖻 🛧 🗯 🗖 🤶		
CITY	OF OUVER	BOARD OF PARK AND RECREATION								Sign In	Create an Accou	
Home	Register f	or Activit	ties Facility Use Rec	quests	Drop-in Cal	endars	Passes	Gift Cards	\$	1	My Cart	
> Home P	vity Seal Page > Activity Sea th by keyword OR r	irch	× Search Displaying: 1-50 of 9006					View As:	List Q Ma	ap Sort By	Name 🗸	
Locatio All	on:	×.	Name	Number	Date(s)	Day(s)	Time	Location	Enrolled	Openings	Fee and Action	
All	f the City: g Dates:	()	"Try it Out" Open Mic Age 4 and up Q Quick View	423397	September 27, 2022 to November 29, 2022	Tue	6:30pm - 8:30pm	*West End Cmty Centre	15	0	Free We're sorry, but this Activity is full.	
	rogress/future of the Week:	•	(Online) Emergency Preparedness – Personal &	423226	October 25, 2022	Tue	6:30pm - 7:45pm	Vancouver Park Board Rec Services	39	11	Free Add to Cart	



Si

Balcony, Container & Small Space Gardening - 387073

> Home Page > Activity Search > Balcony, Container & Small Space Gardening

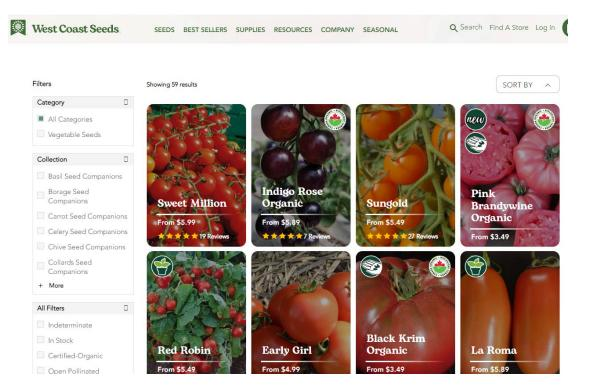








Planning: Choose your plants



Planning: Know their seasonality

Vegetable Planting Chart West Coast Seeds. COASTAL BRITISH COLUMBIA LEGEND ••••• Start Indoors Direct-sow *** Transplant Cover **Transplant & Cover** 1 ____ WINTER SPRING SUMMER FALL Vegetables JAN FEB MAR APR MAY JUN JUL AUG SEP OCT NOV DEC Rhubarb ** ... Rutabaga Sesame ** Spinach ** Squash Swiss chard ** *** Tomatoes Turnips

First average frost date: November 2nd. Last average frost date: March 28th (Lower Mainland BC)

https://www.westcoastseeds.com/pages/regional-planting-charts

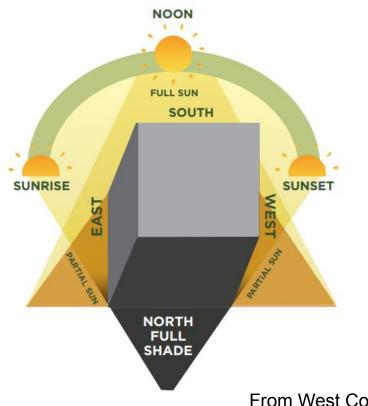
Planning: Know their spatial needs

Shallow Rooting 12" - 18"	Medium Rooting 18" - 24"	Deep Rooting 24" - 36"+		
Arugula	Beans, dry	Artichokes		
Broccoli	Beans, pole	Asparagus		
Brussels sprouts	Beans, snap	Beans, lima		
Cabbage	Beets	Okra		
Cauliflower	Canteloupe	Parsnips		
Celery	Carrots	Pumpkins		
Chinese cabbage	Chard	Rhubarb		
Corn	Cucumber	Squash, winter		
Endive	Eggplant	Sweet potatoes		
Garlic	Kale	Tomatoes		
Kohlrabi, Bok Choy	Peas	Watermeion		
Lettuce	Peppers			
Onions, Leeks, Chives	Rutabagas			
Potatoes	Squash, summer			
Radishes	Turnips			
Spinach				
Strawberries				

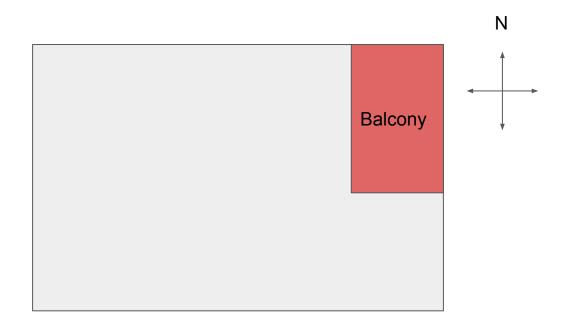
Planning: Know their spatial needs

	Horiz	zontal	Ver			
Compact	Medium	Large	Sprawling	Tall	Climbing	Invasive
Chives	Tomatoes	Potatoes	Squash	Garlic	Peas Beans	Mint Oregano
Carrots Radishes	Lettuce Swiss Chard	Parsnip Some Kales	Cucumbers Rhubarb	Leeks Corn	Cucumber	Oregano
Corn Salad Garlic	Broccoli Parsley	Cabbage Fennel/Dill		Peas Some Beans	Squash Tomatoes	
Onion family	Beans	Rhubarb		Fennel/Dill		
Cilantro Pac Choi	Lemon Balm	Sage Lavender		Sunflower	-	
Spinach	Basil Oregano	Rosemary			F.	

Planning: Know your light



From West Coast Seeds Gardening Basics




Mint Arugula



Cherry tomatoes



Cilantro Mint



Growing cherry tomatoes: from seeds to fruits

March 25th: Bought 25 seeds

A 25

B 300 C 10



Spring Winter Summer Fall S 0 N D M А M F А START INDOORS TRANSPLANT HARVEST

April 8th: First sprouting!






April 9th: More spouting!



April 13th: All seeds sprouted!



April 13th: Some got the first *true leaf*!



April 18th: First un-natural selection and repotting!



April 23rd: They love the sun!



May 3rd: They love the sun!



May 20th: It was time to move out!





~May 21st: First day out! Will still go back in for the night





May 25th: Pole upgrade and spending all night out too



May 25th: First flowers showing!



May 30th: First flower opening!



June 6th: First fruit!



June 16th: Two happy sisters!

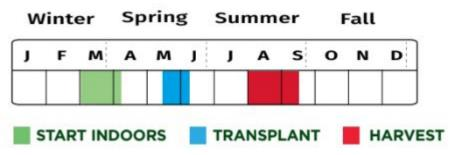


June 24th: Tomato vines!






July 24th: First tomato harvest





July 29th: They can be teenie tiny!





Aug 15th: Harvest!



Aug 21st: Harvest!



Aug 30th: Harvest!



BUT, lurking in the shadows there was a grave danger!

July 18th: First spotting of the villain!




"Squirrels are attracted to bare soil, where they look for edible roots, nuts, and seeds, and bury treats they've found for later. Keeping bare soil covered with plants or mulch will prevent them from being attracted to the area."


BUT then, unbeknownst to us, he was determined to strike again!!!


Since then


- The squirrel woke Pedro up from a nap by literally jumping from the bedroom window on him!
- He walked into the living room and fearlessly stared Pedro in the eyes while he was chilling on the sofa!
- Woke us up numerous times by climbing up our building wall!!!













2. Get a dog. Most dogs love to chase squirrels. Put them on squirrel patrol and let them scare the squirrels away.

10.Give them a drink. If squirrels are munching on your tomatoes or other juicy fruits or vegetables, they may just be thirsty. Theresa Rooney, author of *The Guide to Humane Critter Control*, says, "During the growing season, provide the squirrels with a dish of fresh water...and the squirrels will probably leave those tomatoes for you to harvest."

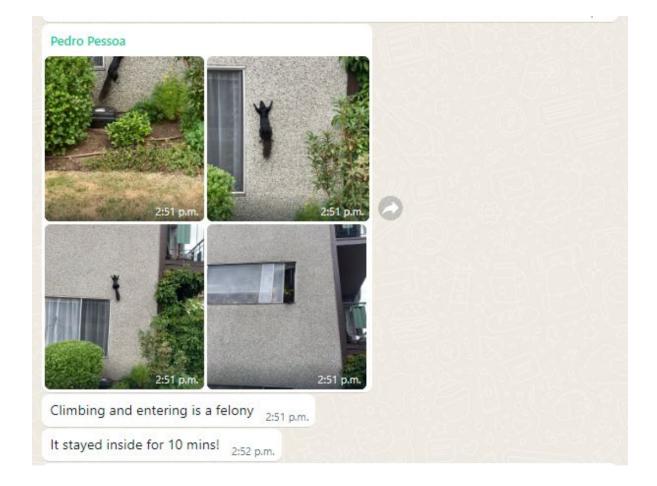






















10.Give them a drink. If squirrels are munching on your tomatoes or other juicy fruits or vegetables, they may just be thirsty. 1

In conclusion...

