Structure Learning in Undirected Graphical Models

Mark Schmidt

INRIA - SIERRA team Laboratoire d'Informatique de l'Ecole Normale Suprieure

January 20, 2011

Motivation. Classical Methods Gausian and Ising graphical models: *l*₁-Regularization General pairwise models: Group ℓ_1 -Regularization High-order models: Structured Sparsity Further Extensions





- 1 Motivation, Classical Methods
- **2** Gausian and Ising graphical models: ℓ_1 -Regularization
- **3** General pairwise models: Group ℓ_1 -Regularization
- 4 High-order models: Structured Sparsity
- 6 Further Extensions

Gausian and Ising graphical models: ℓ_1 -Regularization General pairwise models: Group ℓ_1 -Regularization High-order models: Structured Sparsity Further Extensions Motivation Classical Methods Regularization Methods

Motivation for Graphical Model Structure Learning

car	drive	files	hockey	mac	league	рс	win
0	0	1	0	1	0	1	0
0	0	0	1	0	1	0	1
1	1	0	0	0	0	0	0
0	1	1	0	1	0	0	0
0	0	1	0	0	0	1	1

• What words are related?

- Is a post with (car,drive,hockey,pc,win) spam?
- What is p(car|drive)? What about p(car|drive,files)?
- Can we 'fill in' some variables given the others?
- Can we generate more items that look like this?

Gausian and Ising graphical models: ℓ_1 -Regularization General pairwise models: Group ℓ_1 -Regularization High-order models: Structured Sparsity Further Extensions Motivation Classical Methods Regularization Methods

Motivation for Graphical Model Structure Learning

car	drive	files	hockey	mac	league	рс	win
0	0	1	0	1	0	1	0
0	0	0	1	0	1	0	1
1	1	0	0	0	0	0	0
0	1	1	0	1	0	0	0
0	0	1	0	0	0	1	1

• What words are related?

- Is a post with (car,drive,hockey,pc,win) spam?
- What is p(car|drive)? What about p(car|drive,files)?
- Can we 'fill in' some variables given the others?
- Can we generate more items that look like this?

Gausian and Ising graphical models: ℓ_1 -Regularization General pairwise models: Group ℓ_1 -Regularization High-order models: Structured Sparsity Further Extensions Motivation Classical Methods Regularization Methods

car	drive	files	hockey	mac	league	рс	win
0	0	1	0	1	0	1	0
0	0	0	1	0	1	0	1
1	1	0	0	0	0	0	0
0	1	1	0	1	0	0	0
0	0	1	0	0	0	1	1

- What words are related?
- Is a post with (car,drive,hockey,pc,win) spam?
- What is p(car|drive)? What about p(car|drive,files)?
- Can we 'fill in' some variables given the others?
- Can we generate more items that look like this?

Gausian and Ising graphical models: ℓ_1 -Regularization General pairwise models: Group ℓ_1 -Regularization High-order models: Structured Sparsity Further Extensions Motivation Classical Methods Regularization Methods

car	drive	files	hockey	mac	league	рс	win
0	0	1	0	1	0	1	0
0	0	0	1	0	1	0	1
1	1	0	0	0	0	0	0
0	1	1	0	1	0	0	0
0	0	1	0	0	0	1	1

- What words are related?
- Is a post with (car,drive,hockey,pc,win) spam?
- What is p(car|drive)? What about p(car|drive,files)?
- Can we 'fill in' some variables given the others?
- Can we generate more items that look like this?

Gausian and Ising graphical models: ℓ_1 -Regularization General pairwise models: Group ℓ_1 -Regularization High-order models: Structured Sparsity Further Extensions Motivation Classical Methods Regularization Methods

car	drive	files	hockey	mac	league	рс	win
0	0	1	0	1	0	1	0
0	0	0	1	0	1	0	1
1	1	0	0	0	0	0	0
0	1	1	0	1	0	0	0
0	0	1	0	0	0	1	1

- What words are related?
- Is a post with (car,drive,hockey,pc,win) spam?
- What is p(car|drive)? What about p(car|drive,files)?
- Can we 'fill in' some variables given the others?
- Can we generate more items that look like this?

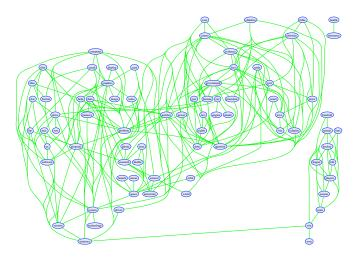
Gausian and Ising graphical models: ℓ_1 -Regularization General pairwise models: Group ℓ_1 -Regularization High-order models: Structured Sparsity Further Extensions Motivation Classical Methods Regularization Methods

car	drive	files	hockey	mac	league	рс	win
0	0	1	0	1	0	1	0
0	0	0	1	0	1	0	1
1	1	0	0	0	0	0	0
0	1	1	0	1	0	0	0
0	0	1	0	0	0	1	1

- What words are related?
- Is a post with (car,drive,hockey,pc,win) spam?
- What is p(car|drive)? What about p(car|drive,files)?
- Can we 'fill in' some variables given the others?
- Can we generate more items that look like this?

Gausian and Ising graphical models: ℓ_1 -Regularization General pairwise models: Group ℓ_1 -Regularization High-order models: Structured Sparsity Further Extensions Motivation Classical Methods Regularization Methods

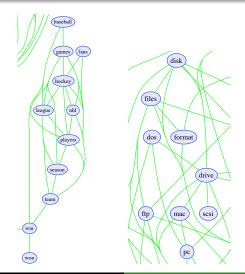
Example of Learned Graph Structure



Mark Schmidt Structure Learning in Undirected Graphical Models

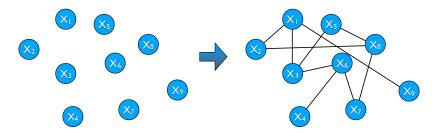
Gausian and Ising graphical models: ℓ_1 -Regularization General pairwise models: Group ℓ_1 -Regularization High-order models: Structured Sparsity Further Extensions Motivation Classical Methods Regularization Methods

Example of Learned Graph Structure



Gausian and Ising graphical models: ℓ_1 -Regularization General pairwise models: Group ℓ_1 -Regularization High-order models: Structured Sparsity Further Extensions Motivation Classical Methods Regularization Methods

Estimation in Graphical Models with Unknown Structure

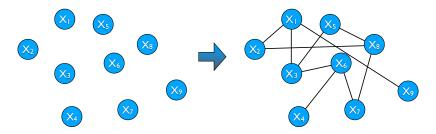


• Undirected graphical models are used to efficiently represent probability distributions in various applications.

- Often the graph structure is known (or assumed).
- We consider parameter estimation with an unknown structure.

Gausian and Ising graphical models: ℓ_1 -Regularization General pairwise models: Group ℓ_1 -Regularization High-order models: Structured Sparsity Further Extensions Motivation Classical Methods Regularization Methods

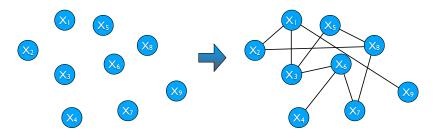
Estimation in Graphical Models with Unknown Structure



- Undirected graphical models are used to efficiently represent probability distributions in various applications.
- Often the graph structure is known (or assumed).
- We consider parameter estimation with an unknown structure.

Gausian and Ising graphical models: ℓ_1 -Regularization General pairwise models: Group ℓ_1 -Regularization High-order models: Structured Sparsity Further Extensions Motivation Classical Methods Regularization Methods

Estimation in Graphical Models with Unknown Structure



- Undirected graphical models are used to efficiently represent probability distributions in various applications.
- Often the graph structure is known (or assumed).
- We consider parameter estimation with an unknown structure.

Gausian and Ising graphical models: ℓ_1 -Regularization General pairwise models: Group ℓ_1 -Regularization High-order models: Structured Sparsity Further Extensions Motivation Classical Methods Regularization Methods

Motivations for doing Structure Learning

• One approach to this task is to simply fit a dense model.

- Alternately, we can search for a sparse set of edges.
- Reasons why we might prefer the sparse approach:
 - Statistical efficiency
 - Computational efficiency
 - Structural discovery
- There are two classical methods for estimating sparse models:
 - Constraint-based approaches
 - Search and score approaches

Gausian and Ising graphical models: ℓ_1 -Regularization General pairwise models: Group ℓ_1 -Regularization High-order models: Structured Sparsity Further Extensions Motivation Classical Methods Regularization Methods

Motivations for doing Structure Learning

- One approach to this task is to simply fit a dense model.
- Alternately, we can search for a sparse set of edges.
- Reasons why we might prefer the sparse approach:
 - Statistical efficiency
 - Computational efficiency
 - Structural discovery
- There are two classical methods for estimating sparse models:
 - Constraint-based approaches
 - Search and score approaches

Gausian and Ising graphical models: ℓ_1 -Regularization General pairwise models: Group ℓ_1 -Regularization High-order models: Structured Sparsity Further Extensions Motivation Classical Methods Regularization Methods

Motivations for doing Structure Learning

- One approach to this task is to simply fit a dense model.
- Alternately, we can search for a sparse set of edges.
- Reasons why we might prefer the sparse approach:
 - Statistical efficiency
 - Computational efficiency
 - Structural discovery
- There are two classical methods for estimating sparse models:
 - Constraint-based approaches
 - Search and score approaches

Gausian and Ising graphical models: ℓ_1 -Regularization General pairwise models: Group ℓ_1 -Regularization High-order models: Structured Sparsity Further Extensions Motivation Classical Methods Regularization Methods

Motivations for doing Structure Learning

- One approach to this task is to simply fit a dense model.
- Alternately, we can search for a sparse set of edges.
- Reasons why we might prefer the sparse approach:
 - Statistical efficiency
 - Computational efficiency
 - Structural discovery
- There are two classical methods for estimating sparse models:
 - Constraint-based approaches
 - Search and score approaches

Gausian and Ising graphical models: ℓ_1 -Regularization General pairwise models: Group ℓ_1 -Regularization High-order models: Structured Sparsity Further Extensions Motivation Classical Methods Regularization Methods

Constraint-based Methods 1: Marginal Independence

• Perform a series of (in)dependence tests to discover the edges.

- One approach is using a pairwise (in)dependence statistic to:
 - Select the 'top-k' neighbors.
 - Select those above a threshold.
- Assesses marginal instead of conditional dependence:
 - 'true' neighbors may not have highest marginal dependence.
 - all variables may be marginally dependent in sparse graphs.

Gausian and Ising graphical models: ℓ_1 -Regularization General pairwise models: Group ℓ_1 -Regularization High-order models: Structured Sparsity Further Extensions Motivation Classical Methods Regularization Methods

Constraint-based Methods 1: Marginal Independence

- Perform a series of (in)dependence tests to discover the edges.
- One approach is using a pairwise (in)dependence statistic to:
 - Select the 'top-k' neighbors.
 - Select those above a threshold.
- Assesses marginal instead of conditional dependence:
 - 'true' neighbors may not have highest marginal dependence.
 - all variables may be marginally dependent in sparse graphs.

Gausian and Ising graphical models: ℓ_1 -Regularization General pairwise models: Group ℓ_1 -Regularization High-order models: Structured Sparsity Further Extensions Motivation Classical Methods Regularization Methods

Constraint-based Methods 1: Marginal Independence

- Perform a series of (in)dependence tests to discover the edges.
- One approach is using a pairwise (in)dependence statistic to:
 - Select the 'top-k' neighbors.
 - Select those above a threshold.
- Assesses marginal instead of conditional dependence:
 - 'true' neighbors may not have highest marginal dependence.
 - all variables may be marginally dependent in sparse graphs.

Gausian and Ising graphical models: ℓ_1 -Regularization General pairwise models: Group ℓ_1 -Regularization High-order models: Structured Sparsity Further Extensions Motivation Classical Methods Regularization Methods

Constraint-based Methods 2: Conditional Independence

- More advanced methods use conditional independence tests. [Verman & Pearl, 1990, Spirtes and Glymour, 1991]
- In some cases, these methods recover the true structure.
- However, there are several practical drawbacks:
 - Number and size of possible conditioning sets is exponential.
 - Multiple testing gives low statistical power.
 - Potential for propagation of errors.
 - Tests don't assess ability of structure to model the data.
- Modern methods alleviate these, but aren't the focus of talk.

Gausian and Ising graphical models: ℓ_1 -Regularization General pairwise models: Group ℓ_1 -Regularization High-order models: Structured Sparsity Further Extensions Motivation Classical Methods Regularization Methods

Constraint-based Methods 2: Conditional Independence

- More advanced methods use conditional independence tests. [Verman & Pearl, 1990, Spirtes and Glymour, 1991]
- In some cases, these methods recover the true structure.
- However, there are several practical drawbacks:
 - Number and size of possible conditioning sets is exponential.
 - Multiple testing gives low statistical power.
 - Potential for propagation of errors.
 - Tests don't assess ability of structure to model the data.
- Modern methods alleviate these, but aren't the focus of talk.

Gausian and Ising graphical models: ℓ_1 -Regularization General pairwise models: Group ℓ_1 -Regularization High-order models: Structured Sparsity Further Extensions Motivation Classical Methods Regularization Methods

Constraint-based Methods 2: Conditional Independence

- More advanced methods use conditional independence tests. [Verman & Pearl, 1990, Spirtes and Glymour, 1991]
- In some cases, these methods recover the true structure.
- However, there are several practical drawbacks:
 - Number and size of possible conditioning sets is exponential.
 - Multiple testing gives low statistical power.
 - Potential for propagation of errors.
 - Tests don't assess ability of structure to model the data.

• Modern methods alleviate these, but aren't the focus of talk.

Gausian and Ising graphical models: ℓ_1 -Regularization General pairwise models: Group ℓ_1 -Regularization High-order models: Structured Sparsity Further Extensions Motivation Classical Methods Regularization Methods

Constraint-based Methods 2: Conditional Independence

- More advanced methods use conditional independence tests. [Verman & Pearl, 1990, Spirtes and Glymour, 1991]
- In some cases, these methods recover the true structure.
- However, there are several practical drawbacks:
 - Number and size of possible conditioning sets is exponential.
 - Multiple testing gives low statistical power.
 - Potential for propagation of errors.
 - Tests don't assess ability of structure to model the data.
- Modern methods alleviate these, but aren't the focus of talk.

Gausian and Ising graphical models: ℓ_1 -Regularization General pairwise models: Group ℓ_1 -Regularization High-order models: Structured Sparsity Further Extensions Motivation Classical Methods Regularization Methods

Search and Score 1: Greedy Forward/Backward

• Classical search and score methods:

- Start with the empty structure
- Add the edge that improves the likelihood the most.
- Test for sufficient improvement in the likelihood.
- Stop when the test fails.

[Dempster, 1972, Goodman, 1971]

you can also start with the full structure and work backwards)

- Very expensive in high dimensions:
 - Fits $\mathcal{O}(p^2)$ models at each of $\mathcal{O}(p^2)$ steps.
 - In Gaussian graphical models, fitting model require $\mathcal{O}(p^3)$.

Gausian and Ising graphical models: ℓ_1 -Regularization General pairwise models: Group ℓ_1 -Regularization High-order models: Structured Sparsity Further Extensions Motivation Classical Methods Regularization Methods

Search and Score 1: Greedy Forward/Backward

• Classical search and score methods:

- Start with the empty structure
- Add the edge that improves the likelihood the most.
- Test for sufficient improvement in the likelihood.
- Stop when the test fails.

[Dempster, 1972, Goodman, 1971]

(you can also start with the full structure and work backwards)

- Very expensive in high dimensions:
 - Fits $\mathcal{O}(p^2)$ models at each of $\mathcal{O}(p^2)$ steps.
 - In Gaussian graphical models, fitting model require $\mathcal{O}(p^3)$.

Gausian and Ising graphical models: ℓ_1 -Regularization General pairwise models: Group ℓ_1 -Regularization High-order models: Structured Sparsity Further Extensions Motivation Classical Methods Regularization Methods

Search and Score 1: Greedy Forward/Backward

- Classical search and score methods:
 - Start with the empty structure
 - Add the edge that improves the likelihood the most.
 - Test for sufficient improvement in the likelihood.
 - Stop when the test fails.

[Dempster, 1972, Goodman, 1971]

(you can also start with the full structure and work backwards)

- Very expensive in high dimensions:
 - Fits $\mathcal{O}(p^2)$ models at each of $\mathcal{O}(p^2)$ steps.
 - In Gaussian graphical models, fitting model require $\mathcal{O}(p^3)$.

Gausian and Ising graphical models: ℓ_1 -Regularization General pairwise models: Group ℓ_1 -Regularization High-order models: Structured Sparsity Further Extensions Motivation Classical Methods Regularization Methods

Search and Score 2: Restricted Model Classes

- Modern search and score methods:
 - Define a score on structure and parameters.
 - Use combinatorial-search techniques to optimize the score.
 - Consider a restricted class of models (chordal, low treewidth).
 - Use heuristics to approximately evaluate $\mathcal{O}(p^2)$ candidates.
- But these methods still have drawbacks:
 - The search space is enormous, $2^{p(p-1)/2}$ possible models.
 - Each step may still be very expensive, still need to re-fit.
 - Restricted classes may be inefficient or ineffective for modelling some distributions.

Gausian and Ising graphical models: ℓ_1 -Regularization General pairwise models: Group ℓ_1 -Regularization High-order models: Structured Sparsity Further Extensions Motivation Classical Methods Regularization Methods

Search and Score 2: Restricted Model Classes

- Modern search and score methods:
 - Define a score on structure and parameters.
 - Use combinatorial-search techniques to optimize the score.
 - Consider a restricted class of models (chordal, low treewidth).
 - Use heuristics to approximately evaluate $\mathcal{O}(p^2)$ candidates.
- But these methods still have drawbacks:
 - The search space is enormous, $2^{p(p-1)/2}$ possible models.
 - Each step may still be very expensive, still need to re-fit.
 - Restricted classes may be inefficient or ineffective for modelling some distributions.

Gausian and Ising graphical models: ℓ_1 -Regularization General pairwise models: Group ℓ_1 -Regularization High-order models: Structured Sparsity Further Extensions Motivation Classical Methods Regularization Methods

Motivation for NOT doing Structure Learning

• Recall the reasons we wanted to do structure learning:

- Statistical efficiency
- Computational efficiency
- Structural discovery
- But, even greedy search methods are extremely expensive.
- A high-dimensional alternative is fit single dense model but:
 - use regularization to improve statistical efficiency
 - use approximations to improve computational efficiency
 - interpret our parameter estimates for structural discovery.

Gausian and Ising graphical models: ℓ_1 -Regularization General pairwise models: Group ℓ_1 -Regularization High-order models: Structured Sparsity Further Extensions Motivation Classical Methods Regularization Methods

Motivation for NOT doing Structure Learning

- Recall the reasons we wanted to do structure learning:
 - Statistical efficiency
 - Computational efficiency
 - Structural discovery
- But, even greedy search methods are extremely expensive.
- A high-dimensional alternative is fit single dense model but:
 - use regularization to improve statistical efficiency
 - use approximations to improve computational efficiency
 - interpret our parameter estimates for structural discovery.

Gausian and Ising graphical models: ℓ_1 -Regularization General pairwise models: Group ℓ_1 -Regularization High-order models: Structured Sparsity Further Extensions Motivation Classical Methods Regularization Methods

Motivation for NOT doing Structure Learning

- Recall the reasons we wanted to do structure learning:
 - Statistical efficiency
 - Computational efficiency
 - Structural discovery
- But, even greedy search methods are extremely expensive.
- A high-dimensional alternative is fit single dense model but:
 - use regularization to improve statistical efficiency
 - use approximations to improve computational efficiency
 - interpret our parameter estimates for structural discovery.

Gausian and Ising graphical models: ℓ_1 -Regularization General pairwise models: Group ℓ_1 -Regularization High-order models: Structured Sparsity Further Extensions Motivation Classical Methods Regularization Methods

Graphical Model Structure Learning with ℓ_1 -Regularization

- We focus on an intermediate between fitting a dense and sparse model:
 - Fit a single dense model (possibly with approximations).
 - Use ℓ_1 -regularization to encourage parameter sparsity.
- We parameterize the model so that parameter sparsity is equivalent to graph sparsity.
- Estimates a sparse model by fitting a single dense model.

Gausian and Ising graphical models: ℓ_1 -Regularization General pairwise models: Group ℓ_1 -Regularization High-order models: Structured Sparsity Further Extensions Motivation Classical Methods Regularization Methods

Summary of Contributions

- There has been growing interest in this approach:
 - Gives regularized estimate (like ℓ_2 -regularization).
 - Gives sparse estimate (like search methods).
 - Formulated as a convex optimization.
- But previous work usually makes two unrealistic assumptions:
 - Parameters and edges have a one-to-one correspondence.
 - The model only includes pairwise dependencies.
- This talk outlines methods that remove these assumptions.

Gausian and Ising graphical models: ℓ_1 -Regularization General pairwise models: Group ℓ_1 -Regularization High-order models: Structured Sparsity Further Extensions Motivation Classical Methods Regularization Methods

Summary of Contributions

- There has been growing interest in this approach:
 - Gives regularized estimate (like ℓ_2 -regularization).
 - Gives sparse estimate (like search methods).
 - Formulated as a convex optimization.
- But previous work usually makes two unrealistic assumptions:
 - Parameters and edges have a one-to-one correspondence.
 - The model only includes pairwise dependencies.
- This talk outlines methods that remove these assumptions.

Gausian and Ising graphical models: ℓ_1 -Regularization General pairwise models: Group ℓ_1 -Regularization High-order models: Structured Sparsity Further Extensions Motivation Classical Methods Regularization Methods

Summary of Contributions

- There has been growing interest in this approach:
 - Gives regularized estimate (like ℓ_2 -regularization).
 - Gives sparse estimate (like search methods).
 - Formulated as a convex optimization.
- But previous work usually makes two unrealistic assumptions:
 - Parameters and edges have a one-to-one correspondence.
 - The model only includes pairwise dependencies.
- This talk outlines methods that remove these assumptions.

Pairwise Undirected Graphical Models Optimization with ℓ_1 -Regularization Gaussian and Ising Graphical Models

Outline

Motivation, Classical Methods

- 2 Gausian and Ising graphical models: ℓ_1 -Regularization
 - Pairwise Undirected Graphical Models
 - \bullet Optimization with $\ell_1\text{-}\mathsf{Regularization}$
 - Gaussian and Ising Graphical Models
 - 3 General pairwise models: Group ℓ_1 -Regularization
- 4 High-order models: Structured Sparsity

5 Further Extensions

Pairwise Undirected Graphical Models Optimization with $\ell_1\text{-Regularization}$ Gaussian and Ising Graphical Models

Pairwise Undirected Graphical Models (UGMs)

 Pairwise UGMs represent multivariate distributions as a normalized product of non-negative potential functions:

$$p(x_1, x_2, \ldots, x_p) = \frac{1}{Z} \prod_{i=1}^p \phi_i(x_i) \prod_{(i,j) \in E} \phi_{ij}(x_i, x_j)$$

- Z is the constant that makes the distribution integrate to one.
- Models the pairwise statistics of all pairs of variables in E.

Pairwise Undirected Graphical Models Optimization with $\ell_1\text{-Regularization}$ Gaussian and Ising Graphical Models

Continuous Structure Learning in UGMs

 Pairwise UGMs represent multivariate distributions as a normalized product of non-negative potentials functions:

$$p(x_1, x_2, \ldots, x_p) = \frac{1}{Z} \prod_{i=1}^p \phi_i(x_i) \prod_{(i,j) \in E} \phi_{ij}(x_i, x_j)$$

- Structure learning is the task of choosing the edge set E.
- Removing the edge is the same as setting $\phi_{ij}(x_i, x_j) = 1, \forall_{ij}$.
- We parameterize so that zero parameters make $\phi_{ij}(x_i, x_j) = 1$.
- This lets us perform structure learning with ℓ_1 -regularization.

Pairwise Undirected Graphical Models Optimization with $\ell_1\text{-Regularization}$ Gaussian and Ising Graphical Models

Continuous Structure Learning in UGMs

 Pairwise UGMs represent multivariate distributions as a normalized product of non-negative potentials functions:

$$p(x_1, x_2, \ldots, x_p) = \frac{1}{Z} \prod_{i=1}^p \phi_i(x_i) \prod_{(i,j) \in E} \phi_{ij}(x_i, x_j)$$

- Structure learning is the task of choosing the edge set E.
- Removing the edge is the same as setting $\phi_{ij}(x_i, x_j) = 1, \forall_{ij}$.
- We parameterize so that zero parameters make $\phi_{ij}(x_i, x_j) = 1$.
- This lets us perform structure learning with ℓ_1 -regularization.

Pairwise Undirected Graphical Models Optimization with $\ell_1\text{-Regularization}$ Gaussian and Ising Graphical Models

Continuous Structure Learning in UGMs

 Pairwise UGMs represent multivariate distributions as a normalized product of non-negative potentials functions:

$$p(x_1, x_2, \ldots, x_p) = \frac{1}{Z} \prod_{i=1}^p \phi_i(x_i) \prod_{(i,j) \in E} \phi_{ij}(x_i, x_j)$$

- Structure learning is the task of choosing the edge set E.
- Removing the edge is the same as setting $\phi_{ij}(x_i, x_j) = 1, \forall_{ij}$.
- We parameterize so that zero parameters make $\phi_{ij}(x_i, x_j) = 1$.
- This lets us perform structure learning with ℓ_1 -regularization.

Pairwise Undirected Graphical Models Optimization with ℓ_1 -Regularization Gaussian and Ising Graphical Models

Optimization with ℓ_1 -Regularization

• Various fields are now interested in ℓ_1 -regularization:

$$\min_{\mathbf{w}} f(\mathbf{w}) + \sum_{i=1}^{p} \lambda_i |w_i|$$

- There are efficient algorithms for solving this type of problem.
- Under suitable assumptions, yields a sparse solution:
 - Many coefficients *w_i* are exactly zero.

Pairwise Undirected Graphical Models Optimization with ℓ_1 -Regularization Gaussian and Ising Graphical Models

Optimization with ℓ_1 -Regularization

• Various fields are now interested in ℓ_1 -regularization:

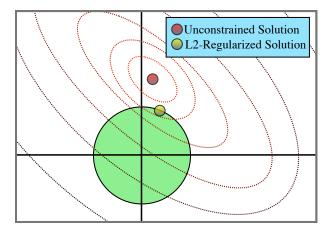
$$\min_{\mathbf{w}} f(\mathbf{w}) + \sum_{i=1}^{p} \lambda_i |w_i|$$

- There are efficient algorithms for solving this type of problem.
- Under suitable assumptions, yields a sparse solution:
 - Many coefficients w_i are exactly zero.

Pairwise Undirected Graphical Models Optimization with ℓ_1 -Regularization Gaussian and Ising Graphical Models

ℓ_2 -Regularization vs. ℓ_1 -Regularization

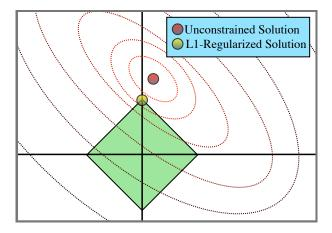
 ℓ_2 -regularization is equivalent to optimization over an ℓ_2 -norm ball:



Pairwise Undirected Graphical Models Optimization with ℓ_1 -Regularization Gaussian and Ising Graphical Models

ℓ_2 -Regularization vs. ℓ_1 -Regularization

 ℓ_1 -regularization is equivalent to optimization over an ℓ_1 -norm ball:



Pairwise Undirected Graphical Models Optimization with $\ell_1\text{-Regularization}$ Gaussian and Ising Graphical Models

Continuous Variables: Gaussian Graphical Models (GGMs)

- Structure learning with ℓ_1 -regularization was first explored for Gaussian graphical models (GGMs).
- GGMs model a multivariate distribution over continuous variables as a multivariate Gaussian distribution:

$$p(x_1, x_2, \dots, x_p) = \frac{1}{Z} \exp(-\frac{1}{2} (\mathbf{x} - \mathbf{b})^T W(\mathbf{x} - \mathbf{b}))$$

• The normalizing constant Z is

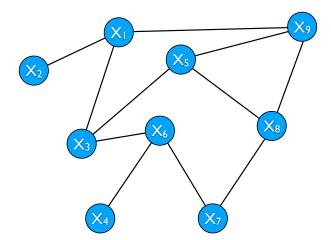
$$Z = (2\pi)^{p/2} |W|^{-1/2}$$

 $\bullet\,$ Edges correspond to non-zero elements of the precision W.

 $\begin{array}{c} \mbox{Motivation, Classical Methods}\\ \mbox{Gausian and Ising graphical models: } \ell_1\mbox{-Regularization}\\ \mbox{General pairwise models: Group } \ell_1\mbox{-Regularization}\\ \mbox{High-order models: Structured Sparsity}\\ \mbox{Further Extensions}\\ \end{array}$

Pairwise Undirected Graphical Models Optimization with ℓ_1 -Regularization Gaussian and Ising Graphical Models

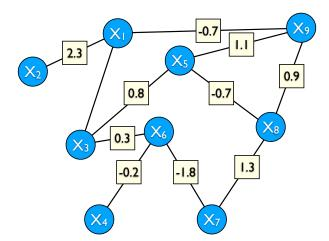
Continuous Variables: Gaussian Graphical Models (GGMs)



 $\begin{array}{c} \mbox{Motivation, Classical Methods}\\ \mbox{Gausian and Ising graphical models: } \ell_1\mbox{-Regularization}\\ \mbox{General pairwise models: Group } \ell_1\mbox{-Regularization}\\ \mbox{High-order models: Structured Sparsity}\\ \mbox{Further Extensions}\\ \end{array}$

Pairwise Undirected Graphical Models Optimization with ℓ_1 -Regularization Gaussian and Ising Graphical Models

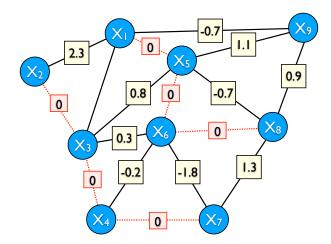
Continuous Variables: Gaussian Graphical Models (GGMs)



 $\begin{array}{c} \mbox{Motivation, Classical Methods}\\ \mbox{Gausian and Ising graphical models: } \ell_1\mbox{-Regularization}\\ \mbox{General pairwise models: Group } \ell_1\mbox{-Regularization}\\ \mbox{High-order models: Structured Sparsity}\\ \mbox{Further Extensions}\\ \end{array}$

Pairwise Undirected Graphical Models Optimization with ℓ_1 -Regularization Gaussian and Ising Graphical Models

Continuous Variables: Gaussian Graphical Models (GGMs)



Pairwise Undirected Graphical Models Optimization with $\ell_1\text{-Regularization}$ Gaussian and Ising Graphical Models

Continuous Variables: Gaussian Graphical Models (GGMs)

• GGM structure learning with ℓ_1 -regularization of the precision:

$$\min_{W \succ \mathbf{0}, \mathbf{b}} - \sum_{m=1}^{n} \log p(\mathbf{x}^{m} | W, \mathbf{b}) + \sum_{i=1}^{p} \sum_{j=1}^{p} \lambda_{ij} |W_{ij}|$$

- First explored in [Dahl et al., 2005, Banerjee et al., 2006, Meinshausen & Buhlmann, 2006, Yuan and Lin, 2007].
- Sometimes called the graphical LASSO.
- Convex optimization is easily solved with 1000s of variables.

Pairwise Undirected Graphical Models Optimization with $\ell_1\text{-Regularization}$ Gaussian and Ising Graphical Models

Binary Variables: Ising Graphical Models (IGMs)

• This idea was next explored for Ising graphical models:

$$p(x_1, x_2, ..., x_p) = \frac{1}{Z} \exp(\sum_{i=1}^p x_i b_i + \sum_{(i,j) \in E} x_i x_j W_{ij})$$

• The normalizing constant Z is

$$Z = \sum_{\mathbf{x}'} \exp(\sum_{i=1}^{p} x'_i b_i + \sum_{(i,j) \in E} x'_i x'_j W_{ij})$$

Setting the edge weight W_{ij} to zero removes the edge.
IGM structure learning with l₁-regularization:

$$\min_{W,\mathbf{b}} - \sum_{m=1}^{n} \log p(\mathbf{x}^{m}|W,\mathbf{b}) + \sum_{i=1}^{p} \sum_{j=1}^{p} \lambda_{ij}|W_{ij}|$$

Pairwise Undirected Graphical Models Optimization with $\ell_1\text{-Regularization}$ Gaussian and Ising Graphical Models

Binary Variables: Ising Graphical Models (IGMs)

• This idea was next explored for Ising graphical models:

$$p(x_1, x_2, ..., x_p) = \frac{1}{Z} \exp(\sum_{i=1}^p x_i b_i + \sum_{(i,j) \in E} x_i x_j W_{ij})$$

• The normalizing constant Z is

$$Z = \sum_{\mathbf{x}'} \exp(\sum_{i=1}^{p} x'_i b_i + \sum_{(i,j) \in E} x'_i x'_j W_{ij})$$

- Setting the edge weight W_{ij} to zero removes the edge.
- IGM structure learning with ℓ_1 -regularization:

$$\min_{W,\mathbf{b}} - \sum_{m=1}^{n} \log p(\mathbf{x}^{m}|W,\mathbf{b}) + \sum_{i=1}^{p} \sum_{j=1}^{p} \lambda_{ij}|W_{ij}|$$

 $\label{eq:model} \begin{array}{l} \mbox{Motivation, Classical Methods}\\ \mbox{Gausian and Ising graphical models: ℓ_1-Regularization}\\ \mbox{General pairwise models: Group ℓ_1-Regularization}\\ \mbox{High-order models: Structured Sparsity}\\ \mbox{Further Extensions}\\ \end{array}$

Pairwise Undirected Graphical Models Optimization with $\ell_1\text{-Regularization}$ Gaussian and Ising Graphical Models

Approximations for IGMs

- IGM case is more difficult than GGM case because of Z:
 - Z can be computed in $\mathcal{O}(p^3)$ for GGMs
 - In general, it is #P-hard to evaluate Z in IGMs.
- Several ways to address this have been explored:
 - Asymmetric pseudo-likelihood [Wainwright et al., 2006].
 - Bethe approximation [Lee et al., 2006].
 - Symmetric pseudo-likelihood [Schmidt et al., 2008].
 - Mean-field approximation, convex Bethe approximation.
 - Logdet approximation [Banerjee et al., 2008].
 - Cutting-plane refinement [Kolar and Xing, 2008].

 $\label{eq:model} \begin{array}{l} \mbox{Motivation, Classical Methods}\\ \mbox{Gausian and Ising graphical models: } \ell_1\mbox{-Regularization}\\ \mbox{General pairwise models: Group $4\mbox{-Regularization}\\ \mbox{High-order models: Structured Sparsity}\\ \mbox{Further Extensions}\\ \end{array}$

Group-Sparse Models Group ℓ_1 -Regularization Experiments

Outline

Motivation, Classical Methods

2 Gausian and Ising graphical models: ℓ_1 -Regularization

3 General pairwise models: Group ℓ_1 -Regularization

- Group-Sparse Models
- Group ℓ_1 -Regularization
- Experiments

4 High-order models: Structured Sparsity

5 Further Extensions

Group-Sparse Models Group ℓ_1 -Regularization Experiments

Structure Learning with Group ℓ_1 -Regularization

- In GGMs/IGMs, there is a one-to-one correspondence between parameters and edges.
- In some case, we want sparsity in groups of parameters:
 - General log-linear models [Lee et al., 2006].
 - Blockwise-sparse models [Duchi et al., 2008].
 - Conditional random fields [Schmidt et al., 2008].
- In these cases, we can use group ℓ_1 -regularization.

 $\label{eq:model} \begin{array}{l} \mbox{Motivation, Classical Methods}\\ \mbox{Gausian and Ising graphical models: } \ell_1\mbox{-Regularization}\\ \mbox{General pairwise models: Group $4\mbox{-Regularization}\\ \mbox{High-order models: Structured Sparsity}\\ \mbox{Further Extensions}\\ \end{array}$

Group-Sparse Models Group ℓ_1 -Regularization Experiments

General Pairwise Log-Linear Models

- In log-linear models, the log-potentials are linear functions.
- IGMs are a special case with binary variables.

$$\log \phi_{ij}(x_i, x_j, w_{ij}) = x_i x_j w_{ij}$$

- But log-linear models allow non-binary discrete variables.
- Also useful for (discretized) non-Gaussian continuous data.
- The potentials for an edge between three-state variables:

$$\log \phi_{ij}(\cdot, \cdot, \mathbf{w}_{ij}) = \begin{bmatrix} w_{ij11} & w_{ij12} & w_{ij13} \\ w_{ij21} & w_{ij22} & w_{ij23} \\ w_{ij31} & w_{ij32} & w_{ij33} \end{bmatrix}$$

• We must set all 9 elements to zero to remove the edge.

Group-Sparse Models Group ℓ_1 -Regularization Experiments

General Pairwise Log-Linear Models

- In log-linear models, the log-potentials are linear functions.
- IGMs are a special case with binary variables.

$$\log \phi_{ij}(x_i, x_j, w_{ij}) = x_i x_j w_{ij}$$

- But log-linear models allow non-binary discrete variables.
- Also useful for (discretized) non-Gaussian continuous data.
- The potentials for an edge between three-state variables:

$$\log \phi_{ij}(\cdot, \cdot, \mathbf{w}_{ij}) = \begin{bmatrix} w_{ij11} & w_{ij12} & w_{ij13} \\ w_{ij21} & w_{ij22} & w_{ij23} \\ w_{ij31} & w_{ij32} & w_{ij33} \end{bmatrix}$$

• We must set all 9 elements to zero to remove the edge.

 $\label{eq:model} \begin{array}{l} \mbox{Motivation, Classical Methods}\\ \mbox{Gausian and Ising graphical models: } \ell_1\mbox{-Regularization}\\ \mbox{General pairwise models: Group $4\mbox{-Regularization}\\ \mbox{High-order models: Structured Sparsity}\\ \mbox{Further Extensions}\\ \end{array}$

Group-Sparse Models Group ℓ_1 -Regularization Experiments

General Pairwise Log-Linear Models

- In log-linear models, the log-potentials are linear functions.
- IGMs are a special case with binary variables.

$$\log \phi_{ij}(x_i, x_j, w_{ij}) = x_i x_j w_{ij}$$

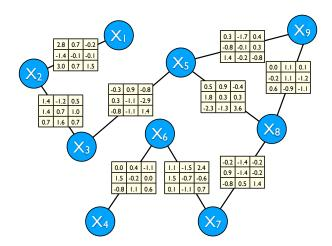
- But log-linear models allow non-binary discrete variables.
- Also useful for (discretized) non-Gaussian continuous data.
- The potentials for an edge between three-state variables:

$$\log \phi_{ij}(\cdot, \cdot, \mathbf{w}_{ij}) = \begin{bmatrix} w_{ij11} & w_{ij12} & w_{ij13} \\ w_{ij21} & w_{ij22} & w_{ij23} \\ w_{ij31} & w_{ij32} & w_{ij33} \end{bmatrix}$$

• We must set all 9 elements to zero to remove the edge.

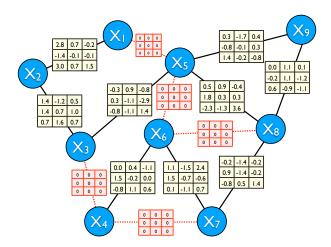
Group-Sparse Models Group ℓ_1 -Regularization Experiments

General Pairwise Log-Linear Models

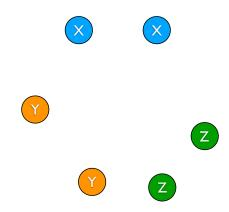


Group-Sparse Models Group ℓ_1 -Regularization Experiments

General Pairwise Log-Linear Models

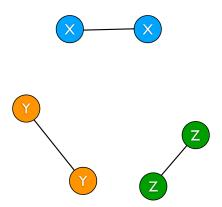


Group-Sparse Models Group ℓ_1 -Regularization Experiments



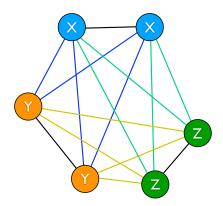
- In blockwise-sparse models, each variable has a type.
- We expect some types to be conditionally independent.

Group-Sparse Models Group ℓ_1 -Regularization Experiments



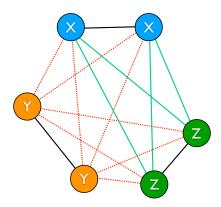
- In blockwise-sparse models, each variable has a type.
- We expect some types to be conditionally independent.

Group-Sparse Models Group ℓ_1 -Regularization Experiments



- In blockwise-sparse models, each variable has a type.
- We expect some types to be conditionally independent.

Group-Sparse Models Group ℓ_1 -Regularization Experiments

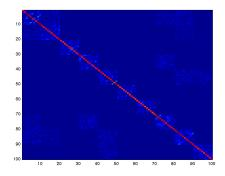


- In blockwise-sparse models, each variable has a type.
- We expect some types to be conditionally independent.

 $\label{eq:constraint} \begin{array}{c} \mbox{Motivation, Classical Methods}\\ \mbox{Gausian and Ising graphical models: } \ell_1\mbox{-Regularization}\\ \mbox{General pairwise models: Group } \ell_1\mbox{-Regularization}\\ \mbox{High-order models: Structured Sparsity}\\ \mbox{Further Extensions}\\ \end{array}$

Group-Sparse Models Group ℓ_1 -Regularization Experiments

Blockwise Sparsity

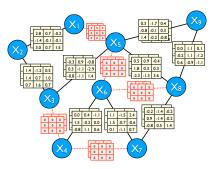


• In GGMs/IGMs, corresponds to blockwise-sparsity in matrix.

 $\label{eq:constraint} \begin{array}{c} \mbox{Motivation, Classical Methods}\\ \mbox{Gausian and Ising graphical models: } \ell_1\mbox{-Regularization}\\ \mbox{General pairwise models: Group } \ell_1\mbox{-Regularization}\\ \mbox{High-order models: Structured Sparsity}\\ \mbox{Further Extensions}\\ \end{array}$

Group-Sparse Models Group ℓ_1 -Regularization Experiments

Conditional Random Fields



- In some scenarios, we also have covariates.
- We can consider doing conditional structure learning.
- Here, we have a tensor of variables associated with each edge.

 $\label{eq:model} \begin{array}{l} \mbox{Motivation, Classical Methods}\\ \mbox{Gausian and Ising graphical models: } \ell_1\mbox{-Regularization}\\ \mbox{General pairwise models: Group $4\mbox{-Regularization}\\ \mbox{High-order models: Structured Sparsity}\\ \mbox{Further Extensions}\\ \end{array}$

Group-Sparse Models Group ℓ_1 -Regularization Experiments

Group ℓ_1 -Regularization

- In all these cases, we want sparsity in groups of parameters.
- This can be accomplished with group ℓ_1 -regularization:

$$\min_{\mathbf{w}} f(\mathbf{w}) + \sum_{g} \lambda_{g} ||\mathbf{w}_{g}||_{2}$$

- Applies ℓ_1 -regularization to the lengths of the groups.
- An alternative is group ℓ_1 -regularization with the ℓ_{∞} -norm:

$$\min_{\mathbf{w}} f(\mathbf{w}) + \sum_{g} \lambda_{g} ||\mathbf{w}_{g}||_{\infty}$$

• Applies ℓ_1 -regularization to the maximums of the groups.

Group-Sparse Models Group ℓ_1 -Regularization Experiments

Group ℓ_1 -Regularization

- In all these cases, we want sparsity in groups of parameters.
- This can be accomplished with group ℓ_1 -regularization:

$$\min_{\mathbf{w}} f(\mathbf{w}) + \sum_{g} \lambda_{g} ||\mathbf{w}_{g}||_{2}$$

- Applies ℓ_1 -regularization to the lengths of the groups.
- \bullet An alternative is group $\ell_1\text{-regularization}$ with the $\ell_\infty\text{-norm:}$

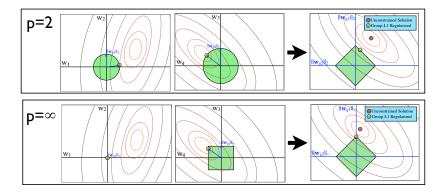
$$\min_{\mathbf{w}} f(\mathbf{w}) + \sum_{g} \lambda_{g} ||\mathbf{w}_{g}||_{\infty}$$

• Applies ℓ_1 -regularization to the maximums of the groups.

 $\label{eq:constraint} \begin{array}{c} \mbox{Motivation, Classical Methods}\\ \mbox{Gausian and Ising graphical models: } \ell_1\mbox{-Regularization}\\ \mbox{General pairwise models: Group } \ell_1\mbox{-Regularization}\\ \mbox{High-order models: Structured Sparsity}\\ \mbox{Further Extensions}\\ \end{array}$

Group-Sparse Models Group ℓ_1 -Regularization Experiments

Group ℓ_1 -Regularization



Group-Sparse Models Group ℓ_1 -Regularization Experiments

Group ℓ_1 -Regularization with Matrix Groups

- In several of the examples, the groups form matrices.
- For matrix groups, an alternative is the nuclear norm:

$$\min_{\mathsf{W}_1,\mathsf{W}_2,\ldots,\mathsf{W}_G} f(\mathsf{W}_1,\mathsf{W}_2,\ldots,\mathsf{W}_G) + \sum_g \lambda_g ||\mathsf{W}_g||_{\sigma}$$

- The nuclear norm, $||\mathbf{W}_g||_{\sigma}$, is the sum of singular values.
- Applies ℓ_1 -regularization to the singular values of the groups.
- Encourages the matrices to be low-rank.

Group-Sparse Models Group ℓ_1 -Regularization Experiments

Group ℓ_1 -Regularization with Matrix Groups

- In several of the examples, the groups form matrices.
- For matrix groups, an alternative is the nuclear norm:

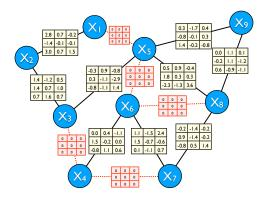
$$\min_{\mathbf{W}_1,\mathbf{W}_2,\ldots,\mathbf{W}_G} f(\mathbf{W}_1,\mathbf{W}_2,\ldots,\mathbf{W}_G) + \sum_g \lambda_g ||\mathbf{W}_g||_{\sigma}$$

- The nuclear norm, $||\mathbf{W}_g||_{\sigma}$, is the sum of singular values.
- Applies ℓ_1 -regularization to the singular values of the groups.
- Encourages the matrices to be low-rank.

 $\label{eq:constraint} \begin{array}{c} \mbox{Motivation, Classical Methods}\\ \mbox{Gausian and Ising graphical models: } \ell_1\mbox{-Regularization}\\ \mbox{General pairwise models: Group } \ell_1\mbox{-Regularization}\\ \mbox{High-order models: Structured Sparsity}\\ \mbox{Further Extensions}\\ \end{array}$

Group-Sparse Models Group ℓ_1 -Regularization Experiments

Structure Learning with Group ℓ_1 -Regularization

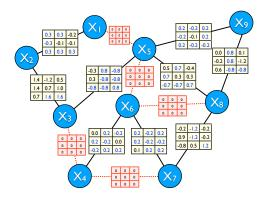


- Group ℓ_1 -Regularization with the ℓ_2 group norm.
- Encourage group sparsity.

 $\label{eq:constraint} \begin{array}{c} \mbox{Motivation, Classical Methods}\\ \mbox{Gausian and Ising graphical models: } \ell_1\mbox{-Regularization}\\ \mbox{General pairwise models: Group } \ell_1\mbox{-Regularization}\\ \mbox{High-order models: Structured Sparsity}\\ \mbox{Further Extensions}\\ \end{array}$

Group-Sparse Models Group ℓ_1 -Regularization Experiments

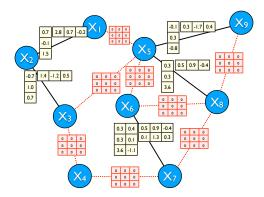
Structure Learning with Group ℓ_1 -Regularization



- Group ℓ_1 -Regularization with the ℓ_∞ group norm.
- Encourage group sparsity and parameter tieing.

Group-Sparse Models Group ℓ_1 -Regularization Experiments

Structure Learning with Group ℓ_1 -Regularization



- Group ℓ_1 -Regularization with the nuclear group norm.
- Encourage group sparsity and low-rank.

Group-Sparse Models Group ℓ_1 -Regularization Experiments

Experiments Comparing Parameterizations and Norms

• We tested three log-linear edge parameterizations:

$$\log \phi_{ij}(\cdot, \cdot, \mathbf{w}_{ij}) = \begin{bmatrix} w_{ij} & 0 & 0 \\ 0 & w_{ij} & 0 \\ 0 & 0 & w_{ij} \end{bmatrix}$$
(Ising potentials)
$$\log \phi_{ij}(\cdot, \cdot, \mathbf{w}_{ij}) = \begin{bmatrix} w_{ij1} & 0 & 0 \\ 0 & w_{ij2} & 0 \\ 0 & 0 & w_{ij3} \end{bmatrix}$$
(gIsing potentials)
$$\log \phi_{ij}(\cdot, \cdot, \mathbf{w}_{ij}) = \begin{bmatrix} w_{ij11} & w_{ij12} & w_{ij13} \\ w_{ij21} & w_{ij22} & w_{ij23} \\ w_{ij31} & w_{ij32} & w_{ij33} \end{bmatrix}$$
(full potentials)

Group-Sparse Models Group ℓ_1 -Regularization Experiments

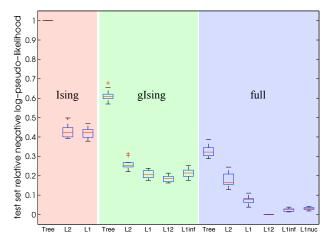
Experiments Comparing Parameterizations and Norms

- We also tested six regularization strategies:
 - Tree: Maximum-likelihood tree structure.
 - L2: ℓ_2 -Regularization (squared).
 - **L1**: ℓ_1 -Regularization.
 - **L12**: Group ℓ_1 -Regularization (ℓ_2 -norm).
 - **L1inf**: Group ℓ_1 -Regularization (ℓ_{∞} -norm).
 - **L1nuc**: Group ℓ_1 -Regularization (nuclear norm).

Group-Sparse Models Group ℓ_1 -Regularization Experiments

Experimental Comparison of Different Norms

Results on heart wall motion abnormality data (16 nodes, 5 states):

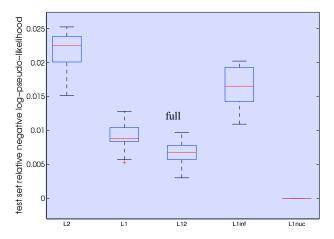


Mark Schmidt Structure Learning in Undirected Graphical Models

Group-Sparse Models Group ℓ_1 -Regularization Experiments

Experimental Comparison of Different Norms

Results on USPS digits data (256 nodes, 4 discretization levels):

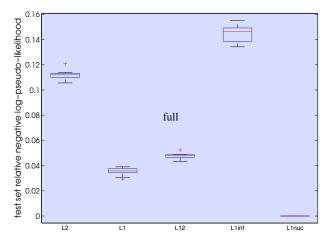


 $\label{eq:constraint} \begin{array}{c} \mbox{Motivation, Classical Methods}\\ \mbox{Gausian and Ising graphical models: } \ell_1\mbox{-Regularization}\\ \mbox{General pairwise models: Group } \ell_1\mbox{-Regularization}\\ \mbox{High-order models: Structured Sparsity}\\ \mbox{Further Extensions}\\ \end{array}$

Group-Sparse Models Group ℓ_1 -Regularization Experiments

Experimental Comparison of Different Norms

Results on USPS digits data (256 nodes, 8 discretization levels):



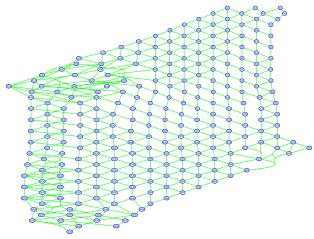
Mark Schmidt Structure Learning in Undirected Graphical Models

 $\label{eq:constraint} \begin{array}{c} \mbox{Motivation, Classical Methods}\\ \mbox{Gausian and Ising graphical models: } \ell_1\mbox{-Regularization}\\ \mbox{General pairwise models: Group ${\ell_1$-Regularization}\\ \mbox{High-order models: Structured Sparsity}\\ \mbox{Further Extensions}\\ \end{array}$

Group-Sparse Models Group ℓ_1 -Regularization Experiments

Experimental Comparison of Different Norms

Estimated structure on USPS data:



Hierarchical Log-Linear Models Active Set Method Experiments

Outline

- Motivation, Classical Methods
- 2 Gausian and Ising graphical models: ℓ_1 -Regularization
- 3 General pairwise models: Group ℓ_1 -Regularization
- 4 High-order models: Structured Sparsity
 - Hierarchical Log-Linear Models
 - Active Set Method
 - Experiments

5 Further Extensions

Hierarchical Log-Linear Models Active Set Method Experiments

Structure Learning with ℓ_1 -Regularization

A list of papers on this topic (incomplete):

Hierarchical Log-Linear Models Active Set Method Experiments

Structure Learning with ℓ_1 -Regularization

Many of these papers have made the pairwise assumption:

Hierarchical Log-Linear Models Active Set Method Experiments

Structure Learning with ℓ_1 -Regularization

Many of these papers have made the pairwise assumption:

Hierarchical Log-Linear Models Active Set Method Experiments

Structure Learning with ℓ_1 -Regularization

Many of these papers have made the pairwise assumption:

Hierarchical Log-Linear Models Active Set Method Experiments

Structure Learning with ℓ_1 -Regularization

Many of these papers have made the pairwise assumption:

Hierarchical Log-Linear Models Active Set Method Experiments

- The pairwise assumption is inherent to Gaussian models.
- The pairwise assumption has not traditionally been associated with log-linear models [Goodman, 1971], [Bishop et al., 1975].
- The assumption is restrictive if higher-order statistics matter.
- Eg. Mutations in both gene A and gene B lead to cancer.
- We want to go beyond pairwise potentials.

Hierarchical Log-Linear Models Active Set Method Experiments

- The pairwise assumption is inherent to Gaussian models.
- The pairwise assumption has not traditionally been associated with log-linear models [Goodman, 1971], [Bishop et al., 1975].
- The assumption is restrictive if higher-order statistics matter.
- Eg. Mutations in both gene A and gene B lead to cancer.
- We want to go beyond pairwise potentials.

Hierarchical Log-Linear Models Active Set Method Experiments

- The pairwise assumption is inherent to Gaussian models.
- The pairwise assumption has not traditionally been associated with log-linear models [Goodman, 1971], [Bishop et al., 1975].
- The assumption is restrictive if higher-order statistics matter.
- Eg. Mutations in both gene A and gene B lead to cancer.
- We want to go beyond pairwise potentials.

Hierarchical Log-Linear Models Active Set Method Experiments

- The pairwise assumption is inherent to Gaussian models.
- The pairwise assumption has not traditionally been associated with log-linear models [Goodman, 1971], [Bishop et al., 1975].
- The assumption is restrictive if higher-order statistics matter.
- Eg. Mutations in both gene A and gene B lead to cancer.
- We want to go beyond pairwise potentials.

Hierarchical Log-Linear Models Active Set Method Experiments

General Log-Linear Models

In log-linear models [Bishop et al., 1975] we write the probability of a vector $\mathbf{x} \in \{1, 2, ..., k\}^p$ as a normalized product

$$p(\mathbf{x}) \triangleq \frac{1}{Z} \prod_{A \subseteq S} \phi_A(\mathbf{x}_A),$$

over each subset A of $S \triangleq \{1, 2, ..., p\}$, (except the null set)

We consider glsing and full parameterizations of these potentials.

Hierarchical Log-Linear Models Active Set Method Experiments

General Log-Linear Models

In log-linear models [Bishop et al., 1975] we write the probability of a vector $\mathbf{x} \in \{1, 2, ..., k\}^p$ as a normalized product

$$p(\mathbf{x}) \triangleq \frac{1}{Z} \prod_{A \subseteq S} \phi_A(\mathbf{x}_A),$$

over each subset A of $S \triangleq \{1, 2, ..., p\}$, (except the null set)

We consider glsing and full parameterizations of these potentials.

Hierarchical Log-Linear Models Active Set Method Experiments

General Log-Linear Models

The full parameterization for a threeway potential on binary nodes,

$$\begin{split} \log \phi_{ijk}(\mathbf{x}_{ijk}) &= \mathbb{I}(x_i = 1, x_j = 1, x_k = 1) w_{ijk111} + \mathbb{I}(x_i = 1, x_j = 1, x_k = 2) w_{ijk112} \\ &+ \mathbb{I}(x_i = 1, x_j = 2, x_k = 1) w_{ijk121} + \mathbb{I}(x_i = 1, x_j = 2, x_k = 2) w_{ijk122} \\ &+ \mathbb{I}(x_i = 2, x_j = 1, x_k = 1) w_{ijk211} + \mathbb{I}(x_i = 2, x_j = 1, x_k = 2) w_{ijk212} \\ &+ \mathbb{I}(x_i = 2, x_j = 2, x_k = 1) w_{ijk221} + \mathbb{I}(x_i = 2, x_j = 2, x_k = 2) w_{ijk222}. \end{split}$$

 $\phi_A(\mathbf{x}_A)$ has $k^{|A|}$ parameters \mathbf{w}_A .

Setting $\mathbf{w}_A = \mathbf{0}$ is equivalent to removing the potential.

In pairwise models we assume $\mathbf{w}_A = \mathbf{0}$ if |A| > 2.

Hierarchical Log-Linear Models Active Set Method Experiments

General Log-Linear Models

The full parameterization for a threeway potential on binary nodes,

$$\begin{split} \log \phi_{ijk}(\mathbf{x}_{ijk}) &= \mathbb{I}(x_i = 1, x_j = 1, x_k = 1) w_{ijk111} + \mathbb{I}(x_i = 1, x_j = 1, x_k = 2) w_{ijk112} \\ &+ \mathbb{I}(x_i = 1, x_j = 2, x_k = 1) w_{ijk121} + \mathbb{I}(x_i = 1, x_j = 2, x_k = 2) w_{ijk122} \\ &+ \mathbb{I}(x_i = 2, x_j = 1, x_k = 1) w_{ijk211} + \mathbb{I}(x_i = 2, x_j = 1, x_k = 2) w_{ijk212} \\ &+ \mathbb{I}(x_i = 2, x_j = 2, x_k = 1) w_{ijk221} + \mathbb{I}(x_i = 2, x_j = 2, x_k = 2) w_{ijk222}. \end{split}$$

 $\phi_A(\mathbf{x}_A)$ has $k^{|A|}$ parameters \mathbf{w}_A .

Setting $\mathbf{w}_A = \mathbf{0}$ is equivalent to removing the potential.

In pairwise models we assume $\mathbf{w}_A = \mathbf{0}$ if |A| > 2.

Hierarchical Log-Linear Models Active Set Method Experiments

General Log-Linear Models

The full parameterization for a threeway potential on binary nodes,

$$\begin{split} \log \phi_{ijk}(\mathbf{x}_{ijk}) &= \mathbb{I}(x_i = 1, x_j = 1, x_k = 1) w_{ijk111} + \mathbb{I}(x_i = 1, x_j = 1, x_k = 2) w_{ijk112} \\ &+ \mathbb{I}(x_i = 1, x_j = 2, x_k = 1) w_{ijk121} + \mathbb{I}(x_i = 1, x_j = 2, x_k = 2) w_{ijk122} \\ &+ \mathbb{I}(x_i = 2, x_j = 1, x_k = 1) w_{ijk211} + \mathbb{I}(x_i = 2, x_j = 1, x_k = 2) w_{ijk212} \\ &+ \mathbb{I}(x_i = 2, x_j = 2, x_k = 1) w_{ijk221} + \mathbb{I}(x_i = 2, x_j = 2, x_k = 2) w_{ijk222}. \end{split}$$

 $\phi_A(\mathbf{x}_A)$ has $k^{|A|}$ parameters \mathbf{w}_A .

Setting $\mathbf{w}_A = \mathbf{0}$ is equivalent to removing the potential.

In pairwise models we assume $\mathbf{w}_A = \mathbf{0}$ if |A| > 2.

Hierarchical Log-Linear Models Active Set Method Experiments

Group ℓ_1 -Regularization for General Log-Linear Models

We can extend the work on pairwise models to the general case by solving [Dahinden et al., 2007]:

$$\min_{\mathbf{w}} - \sum_{i=1}^{n} \log p(\mathbf{x}^{i} | \mathbf{w}) + \sum_{A \subseteq S} \lambda_{A} ||\mathbf{w}_{A}||_{2},$$

However,

- Sparsity in the groups A does not correspond to conditional independence.
- Without a cardinality restriction, we have an exponential number of variables.

Hierarchical Log-Linear Models Active Set Method Experiments

Group ℓ_1 -Regularization for General Log-Linear Models

We can extend the work on pairwise models to the general case by solving [Dahinden et al., 2007]:

$$\min_{\mathbf{w}} - \sum_{i=1}^{n} \log p(\mathbf{x}^{i} | \mathbf{w}) + \sum_{A \subseteq S} \lambda_{A} ||\mathbf{w}_{A}||_{2},$$

However,

- Sparsity in the groups A does not correspond to conditional independence.
- Without a cardinality restriction, we have an exponential number of variables.

Hierarchical Log-Linear Models Active Set Method Experiments

Hierarchical Log-Linear Models

Instead of using a cardinality restriction, we use:

Hierarchical Inclusion Restriction: If $\mathbf{w}_A = \mathbf{0}$ and $A \subset B$, then $\mathbf{w}_B = \mathbf{0}$.

We can only have (1,2,3) if we also have (1,2), (1,3), and (2,3).

Hierarchical Log-Linear Models Active Set Method Experiments

Hierarchical Log-Linear Models

Instead of using a cardinality restriction, we use:

Hierarchical Inclusion Restriction: If $\mathbf{w}_A = \mathbf{0}$ and $A \subset B$, then $\mathbf{w}_B = \mathbf{0}$.

We can only have (1, 2, 3) if we also have (1, 2), (1, 3), and (2, 3).

Hierarchical Log-Linear Models Active Set Method Experiments

- This is the well-known class of hierarchical log-linear models [Bishop et al., 1975].
- Much larger than the set of pairwise models.
- Can represent any positive distribution.
- Group-sparsity corresponds to conditional independence.
- But, we can't enforce the hierarchical constraint with (disjoint) group ℓ_1 -regularization.

Hierarchical Log-Linear Models Active Set Method Experiments

- This is the well-known class of hierarchical log-linear models [Bishop et al., 1975].
- Much larger than the set of pairwise models.
- Can represent any positive distribution.
- Group-sparsity corresponds to conditional independence.
- But, we can't enforce the hierarchical constraint with (disjoint) group ℓ_1 -regularization.

Hierarchical Log-Linear Models Active Set Method Experiments

- This is the well-known class of hierarchical log-linear models [Bishop et al., 1975].
- Much larger than the set of pairwise models.
- Can represent any positive distribution.
- Group-sparsity corresponds to conditional independence.
- But, we can't enforce the hierarchical constraint with (disjoint) group ℓ_1 -regularization.

Hierarchical Log-Linear Models Active Set Method Experiments

- This is the well-known class of hierarchical log-linear models [Bishop et al., 1975].
- Much larger than the set of pairwise models.
- Can represent any positive distribution.
- Group-sparsity corresponds to conditional independence.
- But, we can't enforce the hierarchical constraint with (disjoint) group ℓ_1 -regularization.

Hierarchical Log-Linear Models Active Set Method Experiments

Structured Sparsity for Hierarchical Constraints

Bach [2008], Zhao et al. [2009] enforce hierarchical inclusion restrictions with overlapping group ℓ_1 -regularization. (also known as structured sparsity)

Example:

- We can enforce that *B* is zero whenever *A* is zero by using two groups: {*B*} and {*A*, *B*}.
- The resulting regularizer is $\lambda_B ||\mathbf{w}_B||_2 + \lambda_{A,B} ||\mathbf{w}_{A,B}||_2$

Hierarchical Log-Linear Models Active Set Method Experiments

Structured Sparsity for Hierarchical Constraints

Bach [2008], Zhao et al. [2009] enforce hierarchical inclusion restrictions with overlapping group ℓ_1 -regularization. (also known as structured sparsity)

Example:

- We can enforce that *B* is zero whenever *A* is zero by using two groups: {*B*} and {*A*, *B*}.
- The resulting regularizer is $\lambda_B ||\mathbf{w}_B||_2 + \lambda_{A,B} ||\mathbf{w}_{A,B}||_2$

Hierarchical Log-Linear Models Active Set Method Experiments

Structured Sparsity for Hierarchical Log-Linear Models

We can learn hierarchical log-linear models by solving

$$\min_{\mathbf{w}} - \sum_{i=1}^{n} \log p(\mathbf{x}^{i} | \mathbf{w}) + \sum_{A \subseteq S} \lambda_{A} (\sum_{\{B | A \subseteq B\}} ||\mathbf{w}_{B}||_{2}^{2})^{1/2}.$$

Under reasonable assumptions, a minimizer of this convex optimization problem will satisfy hierarchical inclusion.

Hierarchical Log-Linear Models Active Set Method Experiments

Structured Sparsity for Hierarchical Log-Linear Models

We can learn hierarchical log-linear models by solving

$$\min_{\mathbf{w}} - \sum_{i=1}^{n} \log p(\mathbf{x}^{i} | \mathbf{w}) + \sum_{A \subseteq S} \lambda_{A} (\sum_{\{B | A \subseteq B\}} ||\mathbf{w}_{B}||_{2}^{2})^{1/2}.$$

Under reasonable assumptions, a minimizer of this convex optimization problem will satisfy hierarchical inclusion.

Hierarchical Log-Linear Models Active Set Method Experiments

Active Set Method

- We want to avoid considering the exponential number of possible higher-order potentials.
- We know the solution will be hierarchical, so we propose to only consider groups that satisfy hierarchical inclusion.
- The resulting method guarantees a weak form of global optimality.

Hierarchical Log-Linear Models Active Set Method Experiments

Active Set Method

- We want to avoid considering the exponential number of possible higher-order potentials.
- We know the solution will be hierarchical, so we propose to only consider groups that satisfy hierarchical inclusion.
- The resulting method guarantees a weak form of global optimality.

Hierarchical Log-Linear Models Active Set Method Experiments

Active Set Method

- We want to avoid considering the exponential number of possible higher-order potentials.
- We know the solution will be hierarchical, so we propose to only consider groups that satisfy hierarchical inclusion.
- The resulting method guarantees a weak form of global optimality.

Hierarchical Log-Linear Models Active Set Method Experiments

- We call A an active group if A or some superset of A is non-zero.
- If A is not active, and some subset of A is zero, we call A an inactive group.
- The remaining groups are called boundary group.
- Boundary groups can be made non-zero without violating hierarchical inclusion.

Hierarchical Log-Linear Models Active Set Method Experiments

- We call A an active group if A or some superset of A is non-zero.
- If A is not active, and some subset of A is zero, we call A an inactive group.
- The remaining groups are called boundary group.
- Boundary groups can be made non-zero without violating hierarchical inclusion.

Hierarchical Log-Linear Models Active Set Method Experiments

- We call A an active group if A or some superset of A is non-zero.
- If A is not active, and some subset of A is zero, we call A an inactive group.
- The remaining groups are called boundary group.
- Boundary groups can be made non-zero without violating hierarchical inclusion.

Hierarchical Log-Linear Models Active Set Method Experiments

- We call A an active group if A or some superset of A is non-zero.
- If A is not active, and some subset of A is zero, we call A an inactive group.
- The remaining groups are called boundary group.
- Boundary groups can be made non-zero without violating hierarchical inclusion.

Hierarchical Log-Linear Models Active Set Method Experiments

Active Set Method

Similar to Bach [2008], we use an active set method:

- Find the active groups, and sub-optimal boundary groups.
- Solve the problem with respect to these variables.

This adds groups that satisfy hierarchical inclusion, and where the model poorly estimates the higher-moment in the data.

(analogous to the greedy method of [Gevarter, 1987] for fitting maximum entropy distributions subject to marginal constraints [Cheeseman, 1983]).

Hierarchical Log-Linear Models Active Set Method Experiments

Active Set Method

Similar to Bach [2008], we use an active set method:

- Find the active groups, and sub-optimal boundary groups.
- Solve the problem with respect to these variables.

This adds groups that satisfy hierarchical inclusion, and where the model poorly estimates the higher-moment in the data.

(analogous to the greedy method of [Gevarter, 1987] for fitting maximum entropy distributions subject to marginal constraints [Cheeseman, 1983]).

Hierarchical Log-Linear Models Active Set Method Experiments

Active Set Method

Similar to Bach [2008], we use an active set method:

- Find the active groups, and sub-optimal boundary groups.
- Solve the problem with respect to these variables.


This adds groups that satisfy hierarchical inclusion, and where the model poorly estimates the higher-moment in the data.

(analogous to the greedy method of [Gevarter, 1987] for fitting maximum entropy distributions subject to marginal constraints [Cheeseman, 1983]).

Hierarchical Log-Linear Models Active Set Method Experiments

Example of Active Set Method


Initial boundary groups.



Hierarchical Log-Linear Models Active Set Method Experiments

Example of Active Set Method

Optimize initial boundary groups.




Mark Schmidt Structure Learning in Undirected Graphical Models

Hierarchical Log-Linear Models Active Set Method Experiments

Example of Active Set Method

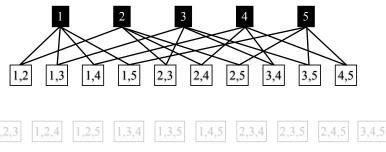
Find new active groups.



Hierarchical Log-Linear Models Active Set Method Experiments

Example of Active Set Method

Find new boundary groups.





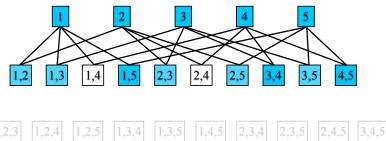
1,2,3,4,5

Mark Schmidt Structure Learning in Undirected Graphical Models

Hierarchical Log-Linear Models Active Set Method Experiments

Example of Active Set Method

Optimize active groups and sub-optimal boundary groups.

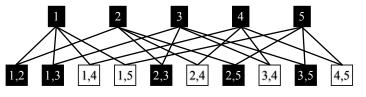




Hierarchical Log-Linear Models Active Set Method Experiments

Example of Active Set Method

Find new active groups.

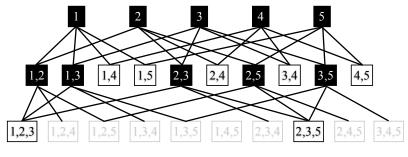




Hierarchical Log-Linear Models Active Set Method Experiments

Example of Active Set Method

Find new boundary groups.

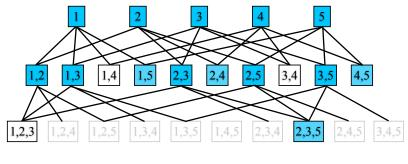




Hierarchical Log-Linear Models Active Set Method Experiments

Example of Active Set Method

Optimize active groups and sub-optimal boundary groups.

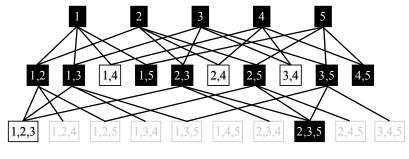




Hierarchical Log-Linear Models Active Set Method Experiments

Example of Active Set Method

Find new active groups.





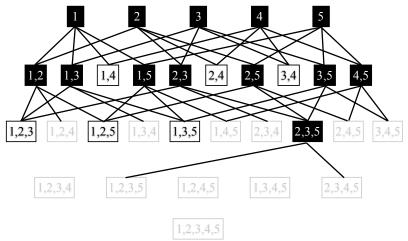
1,2,3,4,5

Mark Schmidt Structure Learning in Undirected Graphical Models

Hierarchical Log-Linear Models Active Set Method Experiments

Example of Active Set Method

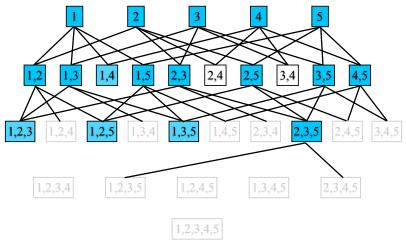
Find new boundary groups.



Hierarchical Log-Linear Models Active Set Method Experiments

Example of Active Set Method

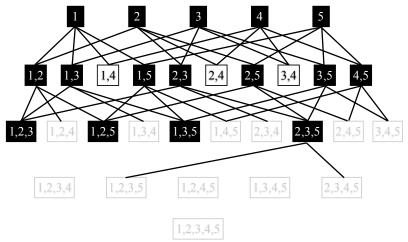
Optimize active groups and sub-optimal boundary groups.



Hierarchical Log-Linear Models Active Set Method Experiments

Example of Active Set Method

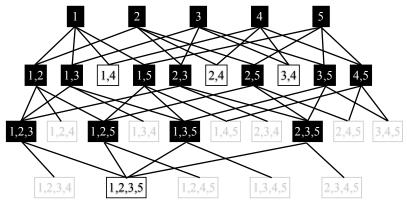
Find new active groups.



Hierarchical Log-Linear Models Active Set Method Experiments

Example of Active Set Method

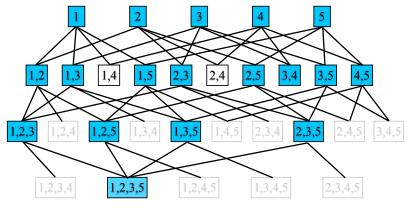
Find new boundary groups.



Hierarchical Log-Linear Models Active Set Method Experiments

Example of Active Set Method

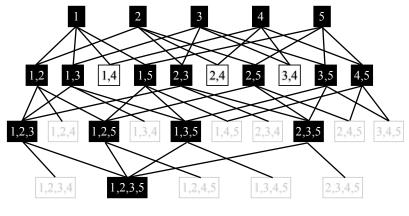
Optimize active groups and sub-optimal boundary groups.



Hierarchical Log-Linear Models Active Set Method Experiments

Example of Active Set Method

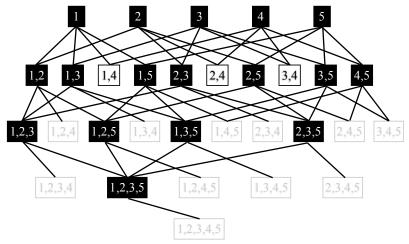
Find new active groups.



Hierarchical Log-Linear Models Active Set Method Experiments

Example of Active Set Method

No new boundary groups, so we are done.



Mark Schmidt Structure Learning in Undirected Graphical Models

 $\label{eq:constraint} \begin{array}{c} \mbox{Motivation, Classical Methods}\\ \mbox{Gausian and Ising graphical models: } \ell_1\mbox{-Regularization}\\ \mbox{General pairwise models: Group } \ell_1\mbox{-Regularization}\\ \mbox{High-order models: Structured Sparsity}\\ \mbox{Further Extensions}\\ \mbox{Further Extensions}\\ \end{array}$

Hierarchical Log-Linear Models Active Set Method Experiments

Example of Active Set Method

- We only considered 4 of 10 possible threeway interactions, 1 of 5 fourway interactions, and no fiveway interactions.
- The active set method can save us from looking at an exponential number of higher-order factors.

Hierarchical Log-Linear Models Active Set Method Experiments

Example of Active Set Method

- We only considered 4 of 10 possible threeway interactions, 1 of 5 fourway interactions, and no fiveway interactions.
- The active set method can save us from looking at an exponential number of higher-order factors.

Hierarchical Log-Linear Models Active Set Method Experiments

Multivariate Flow Cytometry Experiments

Does it empirically help to have higher-order potentials?

We first consider a small data set where we can tractably compute the normalizing constant:

• Multivariate flow cytometry [Sachs et al., 2005].

We compared:

- Pairwise with $\ell_2\text{-regularization}$ and group $\ell_1\text{-regularization}.$
- Threeway with ℓ_2 -regularization and group ℓ_1 -regularization.
- \bullet Hierarchical with overlapping group $\ell_1\text{-regularization}.$

Hierarchical Log-Linear Models Active Set Method Experiments

Multivariate Flow Cytometry Experiments

Does it empirically help to have higher-order potentials?

We first consider a small data set where we can tractably compute the normalizing constant:

• Multivariate flow cytometry [Sachs et al., 2005].

We compared:

- Pairwise with ℓ_2 -regularization and group ℓ_1 -regularization.
- Threeway with ℓ_2 -regularization and group ℓ_1 -regularization.
- \bullet Hierarchical with overlapping group $\ell_1\text{-regularization}.$

Hierarchical Log-Linear Models Active Set Method Experiments

Multivariate Flow Cytometry Experiments

Does it empirically help to have higher-order potentials?

We first consider a small data set where we can tractably compute the normalizing constant:

• Multivariate flow cytometry [Sachs et al., 2005].

We compared:

- Pairwise with ℓ_2 -regularization and group ℓ_1 -regularization.
- Threeway with $\ell_2\text{-regularization}$ and group $\ell_1\text{-regularization}.$
- Hierarchical with overlapping group $\ell_1\text{-regularization}.$

Hierarchical Log-Linear Models Active Set Method Experiments

Multivariate Flow Cytometry Experiments

Does it empirically help to have higher-order potentials?

We first consider a small data set where we can tractably compute the normalizing constant:

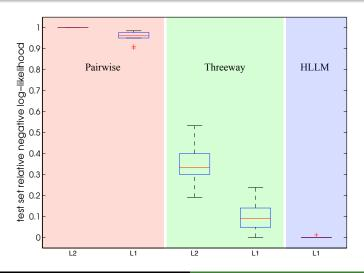
• Multivariate flow cytometry [Sachs et al., 2005].

We compared:

- Pairwise with ℓ_2 -regularization and group ℓ_1 -regularization.
- Threeway with ℓ_2 -regularization and group ℓ_1 -regularization.
- Hierarchical with overlapping group ℓ_1 -regularization.

Hierarchical Log-Linear Models Active Set Method Experiments

Flow Cytometry Data



Mark Schmidt Structure Learning in Undirected Graphical Models

Hierarchical Log-Linear Models Active Set Method Experiments

Traffic and USPS Experiments

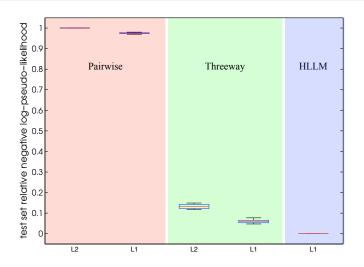
We next consider two larger data sets:

- USPS digits data discretized into four states.
- Traffic flow level [Shahaf et al., 2009].

On these experiments we used glsing potentials, and used a pseudo-likelihood for training/test.

Hierarchical Log-Linear Models Active Set Method Experiments

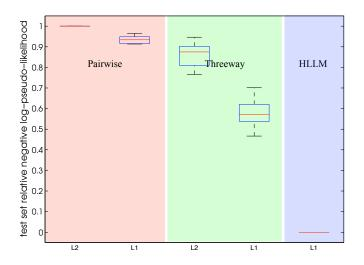
USPS Data



Mark Schmidt Structure Learning in Undirected Graphical Models

Hierarchical Log-Linear Models Active Set Method Experiments

Traffic Flow Data



Hierarchical Log-Linear Models Active Set Method Experiments

Structure Estimation

- We sought to test whether the HLLM model could recover a true structure.
- We generated samples from a 10-node data set with potentials (2,3)(4,5,6)(7,8,9,10) and parameters from $\mathcal{N}(0,1)$.
- We recorded the number of false positives of different orders for the first model along the regularization path that includes the true model.
- Eg., with 20000 samples the order was (8,10)(7,9)(9,10)(7,10)(4,5)(8,9)(2,3)(4,6)(8,9,10)(7,8) (7,8,9)(7,8,10)(5,6)(1,8)(5,9)(3,8)(3,7)(4,5,6)(1,7)(7,9,10) (7,8,9,10)

Hierarchical Log-Linear Models Active Set Method Experiments

Structure Estimation

- We sought to test whether the HLLM model could recover a true structure.
- We generated samples from a 10-node data set with potentials (2,3)(4,5,6)(7,8,9,10) and parameters from $\mathcal{N}(0,1)$.
- We recorded the number of false positives of different orders for the first model along the regularization path that includes the true model.
- Eg., with 20000 samples the order was (8,10)(7,9)(9,10)(7,10)(4,5)(8,9)(2,3)(4,6)(8,9,10)(7,8) (7,8,9)(7,8,10)(5,6)(1,8)(5,9)(3,8)(3,7)(4,5,6)(1,7)(7,9,10) (7,8,9,10)

Hierarchical Log-Linear Models Active Set Method Experiments

Structure Estimation

- We sought to test whether the HLLM model could recover a true structure.
- We generated samples from a 10-node data set with potentials (2,3)(4,5,6)(7,8,9,10) and parameters from $\mathcal{N}(0,1)$.
- We recorded the number of false positives of different orders for the first model along the regularization path that includes the true model.
- Eg., with 20000 samples the order was (8,10)(7,9)(9,10)(7,10)(4,5)(8,9)(2,3)(4,6)(8,9,10)(7,8) (7,8,9)(7,8,10)(5,6)(1,8)(5,9)(3,8)(3,7)(4,5,6)(1,7)(7,9,10) (7,8,9,10)

Hierarchical Log-Linear Models Active Set Method Experiments

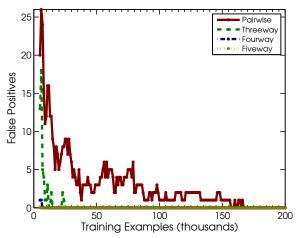
Structure Estimation

- We sought to test whether the HLLM model could recover a true structure.
- We generated samples from a 10-node data set with potentials (2,3)(4,5,6)(7,8,9,10) and parameters from $\mathcal{N}(0,1)$.
- We recorded the number of false positives of different orders for the first model along the regularization path that includes the true model.
- Eg., with 20000 samples the order was (8,10)(7,9)(9,10)(7,10)(4,5)(8,9)(2,3)(4,6)(8,9,10)(7,8) (7,8,9)(7,8,10)(5,6)(1,8)(5,9)(3,8)(3,7)(4,5,6)(1,7)(7,9,10) (7,8,9,10)

Hierarchical Log-Linear Models Active Set Method Experiments

Synethetic Data: Types of Errors

Types of errors made by HLLM:



Extensions Summary

Outline

Motivation, Classical Methods

- ${f 2}$ Gausian and Ising graphical models: ℓ_1 -Regularization
- [3] General pairwise models: Group ℓ_1 -Regularization
- 4 High-order models: Structured Sparsity

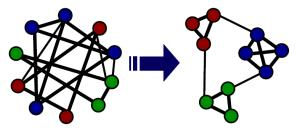
5 Further Extensions

- Extensions
- Summary

Extensions Summary

Group Sparse Priors for Covariance Estimation

• Earlier we discussed blockwise-sparse models.

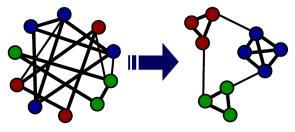


- What if the blocks aren't completely sparse?
- What if we don't know the variable types?
- We give bounds on integrals of priors over positive-definite matrices, and a variational method that learns the types. [Marlin, Schmidt, Murphy, 2009]

Extensions Summary

Group Sparse Priors for Covariance Estimation

• Earlier we discussed blockwise-sparse models.

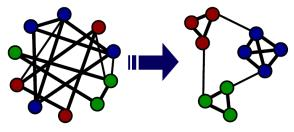


- What if the blocks aren't completely sparse?
- What if we don't know the variable types?
- We give bounds on integrals of priors over positive-definite matrices, and a variational method that learns the types. [Marlin, Schmidt, Murphy, 2009]

Extensions Summary

Group Sparse Priors for Covariance Estimation

• Earlier we discussed blockwise-sparse models.

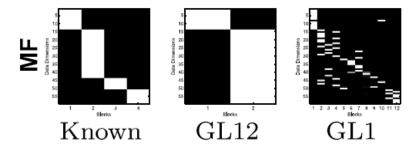


- What if the blocks aren't completely sparse?
- What if we don't know the variable types?
- We give bounds on integrals of priors over positive-definite matrices, and a variational method that learns the types. [Marlin, Schmidt, Murphy, 2009]

Extensions Summary

Group Sparse Priors for Covariance Estimation

Learned variable types on mutual fund data: [Scott & Carvalho, 2008]



The methods discover the 'stocks' and 'bonds' groups.

Extensions Summary

Causality: Modeling Interventions

The difference between conditioning by observation and conditioning by intervention in the 'hungry at work' problem:

- If I see that my watch says 11:55, then it's almost lunch time
- If I set my watch so it says 11:55, it doesn't help
- Without knowing the difference, predictions may be useless.
- Methods that model interventions are typically called causal.

Extensions Summary

- The difference between conditioning by observation and conditioning by intervention in the 'hungry at work' problem:
 - If I see that my watch says 11:55, then it's almost lunch time
 - If I set my watch so it says 11:55, it doesn't help
- Without knowing the difference, predictions may be useless.
- Methods that model interventions are typically called causal.

Extensions Summary

- The difference between conditioning by observation and conditioning by intervention in the 'hungry at work' problem:
 - If I see that my watch says 11:55, then it's almost lunch time
 - If I set my watch so it says 11:55, it doesn't help
- Without knowing the difference, predictions may be useless.
- Methods that model interventions are typically called causal.

Extensions Summary

- The difference between conditioning by observation and conditioning by intervention in the 'hungry at work' problem:
 - If I see that my watch says 11:55, then it's almost lunch time
 - If I set my watch so it says 11:55, it doesn't help
- Without knowing the difference, predictions may be useless.
- Methods that model interventions are typically called causal.

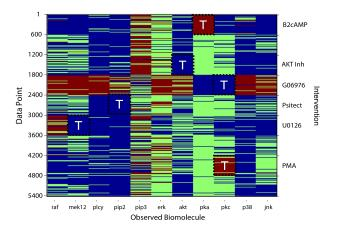
Extensions Summary

- The difference between conditioning by observation and conditioning by intervention in the 'hungry at work' problem:
 - If I see that my watch says 11:55, then it's almost lunch time
 - If I set my watch so it says 11:55, it doesn't help
- Without knowing the difference, predictions may be useless.
- Methods that model interventions are typically called causal.

Extensions Summary

Causality: Modeling Interventions

Interventional Cell Signaling Data [Sachs et al., 2005]



Extensions Summary

- Causal learning methods are usually evaluated in terms of a 'true' underlying DAG.
- For real data, the structure may not be known, or even a DAG.
- Why not evaluate causal models in terms of modeling the effects of interventions?
- Given this task, there are a variety of approaches to causality. [Eaton & Murphy, 2007]
 [Schmidt & Murphy, 2009]
 [Duvenaud, Eaton, Murphy, Schmidt, 2010]

Extensions Summary

- Causal learning methods are usually evaluated in terms of a 'true' underlying DAG.
- For real data, the structure may not be known, or even a DAG.
- Why not evaluate causal models in terms of modeling the effects of interventions?
- Given this task, there are a variety of approaches to causality. [Eaton & Murphy, 2007]
 [Schmidt & Murphy, 2009]
 [Duvenaud, Eaton, Murphy, Schmidt, 2010]

Extensions Summary

- Causal learning methods are usually evaluated in terms of a 'true' underlying DAG.
- For real data, the structure may not be known, or even a DAG.
- Why not evaluate causal models in terms of modeling the effects of interventions?
- Given this task, there are a variety of approaches to causality. [Eaton & Murphy, 2007]
 [Schmidt & Murphy, 2009]
 [Duvenaud, Eaton, Murphy, Schmidt, 2010]

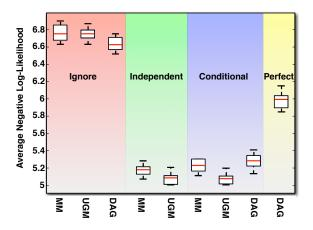
Extensions Summary

- Causal learning methods are usually evaluated in terms of a 'true' underlying DAG.
- For real data, the structure may not be known, or even a DAG.
- Why not evaluate causal models in terms of modeling the effects of interventions?
- Given this task, there are a variety of approaches to causality. [Eaton & Murphy, 2007]
 [Schmidt & Murphy, 2009]
 [Duvenaud, Eaton, Murphy, Schmidt, 2010]

Extensions Summary

Causality: Modeling Interventions

Interventional Cell Signaling Data [Sachs et al., 2005]:



Extensions Summary

Other Selected Extensions

Some topics not discussed:

- The methods can be extended to handle missing data or hidden variables.
- We can consider mixtures of sparse graphical models.
- Stochastic approximation methods allow MCMC for inference.
- Can be used as sub-routines in variational Bayes methods.
- Can be used as sub-routines in consistent estimation methods.
- Methods might be useful for other types of structure learning.
- Non-convex alternatives to ℓ_1 -regularization.

Extensions Summary

- ℓ_1 -Regularization is an appealing approach for graphical model structure learning.
- Prior work focuses on Gaussian and Ising graphical models.
- We considered models with group sparsity:
 - General discrete pairwise models.
 - Blockwise-sparse models.
 - Conditional models.
- We discussed methods for going beyond pairwise potentials.
- Code is on-line (or will be soon).
- Thank you for inviting me!

Extensions Summary

- ℓ_1 -Regularization is an appealing approach for graphical model structure learning.
- Prior work focuses on Gaussian and Ising graphical models.
- We considered models with group sparsity:
 - General discrete pairwise models.
 - Blockwise-sparse models.
 - Conditional models.
- We discussed methods for going beyond pairwise potentials.
- Code is on-line (or will be soon).
- Thank you for inviting me!

Extensions Summary

- ℓ_1 -Regularization is an appealing approach for graphical model structure learning.
- Prior work focuses on Gaussian and Ising graphical models.
- We considered models with group sparsity:
 - General discrete pairwise models.
 - Blockwise-sparse models.
 - Conditional models.
- We discussed methods for going beyond pairwise potentials.
- Code is on-line (or will be soon).
- Thank you for inviting me!

Extensions Summary

- ℓ_1 -Regularization is an appealing approach for graphical model structure learning.
- Prior work focuses on Gaussian and Ising graphical models.
- We considered models with group sparsity:
 - General discrete pairwise models.
 - Blockwise-sparse models.
 - Conditional models.
- We discussed methods for going beyond pairwise potentials.
- Code is on-line (or will be soon).
- Thank you for inviting me!

Extensions Summary

- ℓ_1 -Regularization is an appealing approach for graphical model structure learning.
- Prior work focuses on Gaussian and Ising graphical models.
- We considered models with group sparsity:
 - General discrete pairwise models.
 - Blockwise-sparse models.
 - Conditional models.
- We discussed methods for going beyond pairwise potentials.
- Code is on-line (or will be soon).
- Thank you for inviting me!

Extensions Summary

- ℓ_1 -Regularization is an appealing approach for graphical model structure learning.
- Prior work focuses on Gaussian and Ising graphical models.
- We considered models with group sparsity:
 - General discrete pairwise models.
 - Blockwise-sparse models.
 - Conditional models.
- We discussed methods for going beyond pairwise potentials.
- Code is on-line (or will be soon).
- Thank you for inviting me!