

SEQIT: Visualizing Sequences of Interest in Eye-Tracking Data

Michael M.A. Wu, Tamara Munzner

University of British Columbia

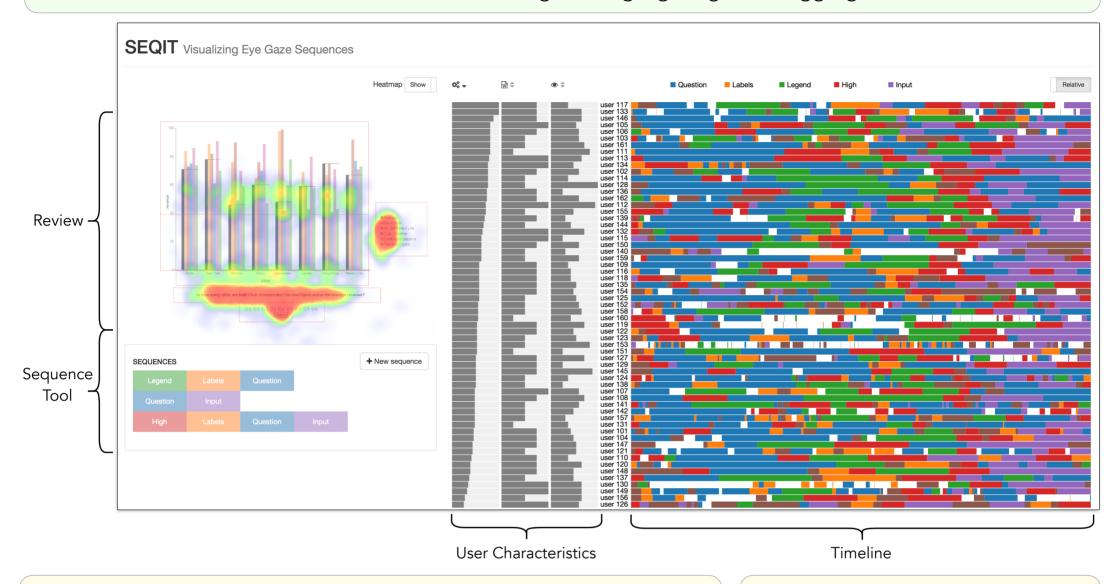
Task

Inspect eye-tracking data and explore to discover sequences of interest.

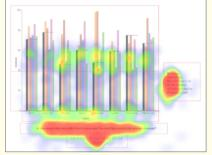
Data

Fixations of multiple users performing 30-second tasks; user characteristic measures.


Solution Multiform views with linked coloring and highlighting; data aggregation.



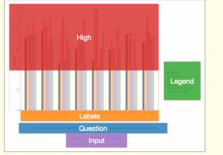




Heat map overview of gaze distribution



Fixations and saccades individual data points



Areas of Interest spatial and semantic context

User Characteristics Panel

Multiple user characteristic measures are shown in bar charts that allow **sorting** for finding correlations in the data.

In this example:

- perceptual speed
- verbal working memory
- visual working memory

Sequence Tool Panel

This tool helps create and explore

