Name

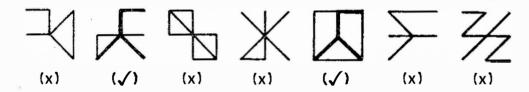
HIDDEN PATTERNS TEST -- CF-2 (Rev.)

How quickly can you recognize a figure that is hidden among other lines? This test contains many rows of patterns. In each pattern you are to look for the model shown below:

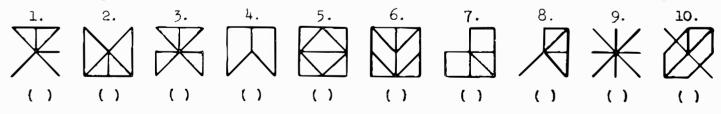


The model must always be in this position, not on its side or upside down.

In the next row, when the model appears, it is shown by heavy lines:



Your task will be to place a \checkmark in the space below each pattern in which the model appears and an X below the pattern where the model does not appear. Now, try this row:




You should have marked a \checkmark below patterns 1, 3, 4, 8, and 10, because they contain the model. You should have marked an X below patterns 2, 5,6, 7, and 9 because they do not contain the model.

Your score on this test will be the number marked correctly minus the number marked incorrectly. Work as quickly as you can without sacrificing accuracy.


You will have <u>3 minutes</u> for the test. There are three pages.

DO NOT TURN THIS PAGE UNTIL ASKED TO DO SO

Copyright (c) 1962 and 1975 by Educational Testing Service. All rights reserved.



GO ON TO THE NEXT PAGE



Page 3

Model:

CF-2

DO NOT GO ON TO THE NEXT PAGE UNTIL ASKED TO DO SO

STOP.

Copyright (c) 1962, 1975 by Educational Testing Service. All rights reserved.

