#### LECTURE 12:

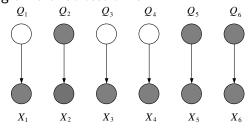
#### PARAMETER LEARNING FOR BNs WITH HIDDEN NODES

Kevin Murphy

Wed 27 Oct 2004

## Unobserved Variables

• Certain variables Q in our models may be *unobserved*, either some of the time or always, either at training time or at test time.



Graphically, we will use shading to indicate observation.

- We shall assume values are *missing at random*; if not, we need to model the *data censoring mechanism* explicitly.
- e.g., probability we observe a medical record may depend on values of the other attributes.

#### OUTLINE

- Latent variable models
- Maximum likelihood learning
  - Gradient ascent
- $-\mathsf{EM}$
- (Bayesian learning)

# PARTIALLY UNOBSERVED (MISSING) VARIABLES

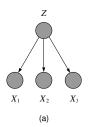
- If variables are occasionally unobserved they are *missing data*. e.g. undefinied inputs, missing class labels, erroneous target values
- Variables which are always unobserved are called *latent variables*.
- Now we maximize the likelihood of the observed data; we have to sum out or marginalize the missing values at training or test time:

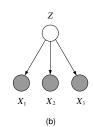
$$\ell(\theta; \mathcal{D}) = \sum_{\text{complete}} \log p(\mathbf{x}^c, \mathbf{y}^c | \theta) + \sum_{\text{missing}} \log p(\mathbf{x}^m | \theta)$$
$$= \sum_{\text{complete}} \log p(\mathbf{x}^c, \mathbf{y}^c | \theta) + \sum_{\text{missing}} \log \sum_{\mathbf{z}} p(\mathbf{x}^m, \mathbf{z} | \theta)$$

$$\ell(\theta; \mathcal{D}) = \log p(\mathbf{x}, \mathbf{z}|\theta) = \log p(\mathbf{z}|\theta_z) + \log p(\mathbf{x}|\mathbf{z}, \theta_x)$$

• With latent variables, all the parameters become coupled together via  $\log \sum()$ :

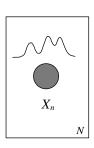
$$\ell(\theta; \mathcal{D}) = \log \sum_{\mathbf{z}} p(\mathbf{x}, \mathbf{z} | \theta) = \log \sum_{\mathbf{z}} p(\mathbf{z} | \theta_z) p(\mathbf{x} | \mathbf{z}, \theta_x)$$



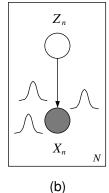


## MIXTURE MODELS

- $\bullet$  A density model p(x) may be multi-modal.
- We may be able to model it as a mixture of uni-modal distributions (e.g., Gaussians).
- Each mode may correspond to a different sub-population (e.g., male and female).

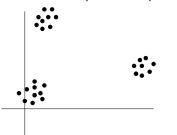


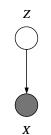
(a)

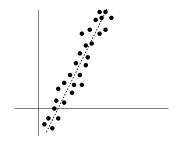


## WHERE DO LATENT VARIABLES COME FROM?

- Missing values can arise because something wasn't measured, because of faulty sensors, etc.
- But we may also *intentionally* introduce latent variables to simplify a model.
- Discrete latent variables can be used to partition/ cluster data into sub-groups.
- Continuous latent variables (factors) can be used for dimensionality reduction (PCA, etc).





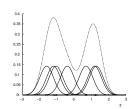


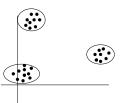
# Gaussian Mixture Models (GMMs)

ullet Consider a mixture of K Gaussian components:

$$p(Z=k) = \alpha_k \text{ mixing weights}$$
 
$$p(\mathbf{x}|z=k) = \mathcal{N}(\mathbf{x}|\mu_k, \Sigma_k) \text{ class-conditional densities}$$







- This can be used for unsupervised clustering.
- This model (fit by AutoClass) has been used to discover new kinds of stars in astronomical data, etc.

ullet The posterior probability that a data point x is assigned to cluster k is given by

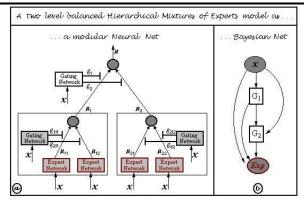
$$p(z = k | \mathbf{x}, \theta) = \frac{\alpha_k p_k(\mathbf{x} | \theta_k)}{\sum_j \alpha_j p_j(\mathbf{x} | \theta_j)} = r_k(x)$$

- These quantities are called *responsibilities* or *soft assignments*.
- Vector quantization (VQ) = hard assignment of x to the most probable cluster.
- The log-likelihood is

$$\ell(\theta; \mathcal{D}) = \sum_{n} \log p(\mathbf{x}^n) = \sum_{n} \log \sum_{k} \alpha_k \mathcal{N}(\mathbf{x}^n | \mu_k, \Sigma_k)$$

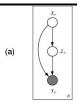
• We will discuss how to maximize this later.

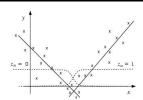
### HIERARCHICAL MIXTURE OF EXPERTS



- This is like a soft version of a depth-2 classification/ regression tree.
- $P(Y|X,Z_1,Z_2)$  can be modelled as a GLIM, with parameters dependent on the values of  $Z_1$  and  $Z_2$  (which specify the path to a given leaf in the tree).

### CONDITIONAL MIXTURE MODEL: MIXTURE OF EXPERTS

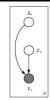


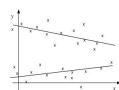


- ullet We will model P(Y|X) using different experts, each responsible for different regions of the input space.
- $\bullet$  Latent variable Z chooses expert using softmax gating function:  $P(Z=k|x)=\sigma(\theta_k^Tx).$
- Each expert can be a linear regression model:  $p(y|x,Z=k) = \mathcal{N}(y;\beta_k^Tx,\sigma_k^2).$
- The posterior expert responsibilities are

$$p(z = k | \mathbf{x}, \mathbf{y}, \theta) = \frac{\alpha_k(\mathbf{x}) p_k(\mathbf{y} | \mathbf{x}, \theta_k)}{\sum_j \alpha_j(\mathbf{x}) p_j(\mathbf{y} | \mathbf{x}, \theta_j)}$$

## MIXTURE OF OVERLAPPING EXPERTS





- ullet By removing the  $X \to Z$  arc, we can make the partitions independent of the input, thus allowing overlap.
- This is a mixture of linear regressors; each subpopulation has a different conditional mean.

• We can learn mixture densities using gradient descent on the log likelihood. The gradients are quite interesting:

$$\begin{split} \ell(\theta) &= \log p(\mathbf{x}|\theta) = \log \sum_{k} \alpha_{k} p_{k}(\mathbf{x}|\theta_{k}) \\ \frac{\partial \ell}{\partial \theta} &= \frac{1}{p(\mathbf{x}|\theta)} \sum_{k} \alpha_{k} \frac{\partial p_{k}(\mathbf{x}|\theta_{k})}{\partial \theta} \\ &= \sum_{k} \alpha_{k} \frac{1}{p(\mathbf{x}|\theta)} p_{k}(\mathbf{x}|\theta_{k}) \frac{\partial \log p_{k}(\mathbf{x}|\theta_{k})}{\partial \theta} \\ &= \sum_{k} \alpha_{k} \frac{p_{k}(\mathbf{x}|\theta_{k})}{p(\mathbf{x}|\theta)} \frac{\partial \ell_{k}}{\partial \theta_{k}} = \sum_{k} r_{k} \frac{\partial \ell_{k}}{\partial \theta_{k}} \end{split}$$

- In other words, the gradient is the *responsibility weighted sum* of the individual log likelihood gradients.
- Can pass this to a conjugate gradient routine.

### Logsum

 You may encounter numerical problems when computing the log-likelihood:

$$\ell(\theta) = \log p(\mathbf{x}|\theta) = \log \sum_{k} \alpha_k p_k(\mathbf{x}|\theta_k)$$

since  $p_k(\mathbf{x}|\theta_k)$  may be extremely small.

- The class conditional *log* likelihoods are well-behaved:  $b_k = \log p_k(\mathbf{x}|\theta_k)$ .
- But the following will underflow:

$$\log \sum_{k} e^{b_k}$$

#### PARAMETER CONSTRAINTS

- Often we have constraints on the parameters, e.g.  $\sum_k \alpha_k = 1$ ,  $\Sigma$  symmetric positive definite (hence  $\Sigma_{ii} > 0$ ).
- We can use constrained optimization, or we can reparameterize in terms of unconstrained values.
- For discrete variables, use the softmax transform:  $\alpha_k = \frac{\exp(q_k)}{\sum_i \exp(q_i)}$
- For covariance matrices, use the Cholesky decomposition:

$$\Sigma^{-1} = A^{\mathsf{T}} A$$

where A is upper diagonal with positive diagonal:

$$A_{ii} = \exp(r_i) > 0$$
  $A_{ij} = a_{ij}$   $(j > i)$   $A_{ij} = 0$   $(j < i)$ 

- The variables  $q_i, r_i, a_{ij} \in \mathbb{R}$  are unconstrained.
- Use chain rule to compute  $\frac{\partial \ell}{\partial \alpha}$ ,  $\frac{\partial \ell}{\partial A}$ .

## Logsum

• You should use

$$\log \sum_{k} e^{b_k} = \log \left[ (\sum_{k} e^{b_k}) e^{-B} e^{B} \right]$$
$$= \log \left[ (\sum_{k} e^{b_k - B}) e^{B} \right]$$
$$= \left[ \log (\sum_{k} e^{b_k - B}) \right] + B$$

where  $B = \max_{k} b_k$ 

Example

$$\log(e^{-120} + e^{-121}) = \log\left(e^{-120}(e^0 + e^{-1})\right) = \log(e^0 + e^{-1}) - 120$$

### GRADIENT LEARNING FOR BNS WITH TABULAR CPDS

- Let  $\theta_{ijk} = P(X_i = j | X_{\pi_i} = k)$ .
- For a fully observed case, the gradient of the likelihood is

$$\frac{\partial}{\partial \theta_{ijk}} P(x_{1:N}) = \frac{\partial}{\partial \theta_{ijk}} \prod_{i'} \theta_{i',x'_i,x_{\pi_{i'}}}$$

$$= \delta(x_i = j, x_{\pi_i} = k) \theta_{ijk} \prod_{i' \neq i} \theta_{i',x_{i'},x_{\pi_{i'}}}$$

$$= \delta(x_i = j, x_{\pi_i} = k) \frac{\prod_{i'} \theta_{i',x_{i'},x_{\pi_{i'}}}}{\theta_{ijk}}$$

$$= \delta(x_i = j, x_{\pi_i} = k) \frac{P(x_{1:N})}{\theta_{ijk}}$$

# GRADIENT LEARNING FOR BNs WITH GENERAL CPDs

- Consider CPD  $P(X = x | X_{\pi} = u; \phi)$ .
- We have

$$\frac{\partial P(e)}{\partial P(X=x|X_{\pi}=u)} = \frac{P(X=x,X_{\pi}=u,e)}{P(X=x|X_{\pi}=u)}$$

• By the chain rule

$$\frac{\partial P(e)}{\partial \phi} = \sum_{x,u} \frac{\partial P(e)}{\partial P(X = x, X_{\pi} = u)} \frac{\partial P(X = x | X_{\pi} = u)}{\partial \phi}$$

• This can be used to learn noisy-OR, sigmoids, etc.

### GRADIENT LEARNING FOR BNs WITH TABULAR CPDs

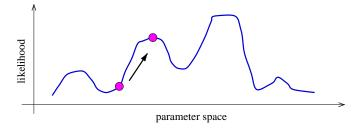
• For a partially observed case,

$$\begin{split} \frac{\partial}{\partial \theta_{ijk}} P(e) &= \frac{\partial}{\partial \theta_{ijk}} \sum_{x: x(E) = e} P(x) \\ &= \sum_{x} \delta(x_E = e) \delta(x_i = j, x_{\pi_i} = k) \frac{P(x_{1:N})}{\theta_{ijk}} \\ &= \frac{P(x_i = j, x_{\pi_i} = k, e)}{\theta_{ijk}} \end{split}$$

- ullet A more complex expression can be used if  $heta_{ijk}=0.$
- The numerator can be computed using probabilistic inference.
- A junction tree will always contain  $X_i$  and  $X_{\pi_i}$  in the same clique.
- For batch learning, we need to do inference for every training case for every iteration of gradient ascent (slow!).

#### IDENTIFIABILITY

- A mixture model induces a multi-modal likelihood.
- Hence gradient ascent can only find a local maximum.
- Mixture models are unidentifiable, since we can always switch the hidden labels without affecting the likelihood.
- Hence we should be careful in trying to interpret the "meaning" of latent variables.



- It is much simpler than gradient methods:
  - No need to choose step size.
  - Enforces constraints automatically.
  - Calls inference and fully observed learning as subroutines.
- EM is an Iterative algorithm with two linked steps:
  - E-step: fill-in hidden values using inference,  $p(\mathbf{z}|\mathbf{x}, \theta^t)$ .
  - -M-step: update parameters  $\theta^{t+1}$  using standard MLE/MAP method applied to completed data
- ullet We will prove that this procedure monotonically improves  $\ell$ (or leaves it unchanged). Thus it always converges to a local optimum of the likelihood.

# EXPECTED COMPLETE LOG LIKELIHOOD

• For any distribution  $q(\mathbf{z})$  define expected complete log likelihood:

$$\ell_q(\theta; \mathbf{x}) = \langle \ell_c(\theta; \mathbf{x}, \mathbf{z}) \rangle_q \equiv \sum_{\mathbf{z}} q(\mathbf{z} | \mathbf{x}) \log p(\mathbf{x}, \mathbf{z} | \theta)$$

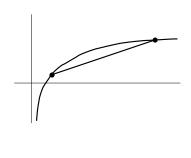
• Amazing fact:  $\ell(\theta) \ge \ell_q(\theta) + \mathcal{H}(q)$  because of concavity of  $\log$ :

$$\ell(\theta; \mathbf{x}) = \log p(\mathbf{x}|\theta)$$

$$= \log \sum_{\mathbf{z}} p(\mathbf{x}, \mathbf{z}|\theta)$$

$$= \log \sum_{\mathbf{z}} q(\mathbf{z}|\mathbf{x}) \frac{p(\mathbf{x}, \mathbf{z}|\theta)}{q(\mathbf{z}|\mathbf{x})}$$

$$\geq \sum_{\mathbf{z}} q(\mathbf{z}|\mathbf{x}) \log \frac{p(\mathbf{x}, \mathbf{z}|\theta)}{q(\mathbf{z}|\mathbf{x})}$$



• Where the inequality is called *Jensen's inequality*. (It is only true for distributions:  $\sum q(\mathbf{z}) = 1$ ;  $q(\mathbf{z}) > 0$ .)

### Complete & Incomplete Log Likelihoods

• Observed variables x, latent variables z, parameters  $\theta$ :

$$\ell_c(\theta; \mathbf{x}, \mathbf{z}) = \log p(\mathbf{x}, \mathbf{z}|\theta)$$

is the complete log likelihood.

- Usually optimizing  $\ell_c(\theta)$  given both **z** and **x** is straightforward. (e.g. class conditional Gaussian fitting, linear regression)
- With z unobserved, we need the log of a marginal probability:

$$\ell(\theta; \mathbf{x}) = \log p(\mathbf{x}|\theta) = \log \sum_{\mathbf{z}} p(\mathbf{x}, \mathbf{z}|\theta)$$

which is the incomplete log likelihood.

### LOWER BOUNDS AND FREE ENERGY

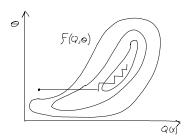
• For fixed data x, define a functional called the *free energy*:

$$F(q, \theta) \equiv \sum_{\mathbf{z}} q(\mathbf{z}|\mathbf{x}) \log \frac{p(\mathbf{x}, \mathbf{z}|\theta)}{q(\mathbf{z}|\mathbf{x})} \le \ell(\theta)$$

• The EM algorithm is coordinate-ascent on F:

E-step:  $q^{t+1} = \operatorname{argmax}_{q} F(q, \theta^{t})$ 

 $\theta^{t+1} = \operatorname{argmax}_{\theta} F(q^{t+1}, \theta^t)$ M-step:



• Note that the free energy breaks into two terms:

$$F(q, \theta) = \sum_{\mathbf{z}} q(\mathbf{z}|\mathbf{x}) \log \frac{p(\mathbf{x}, \mathbf{z}|\theta)}{q(\mathbf{z}|\mathbf{x})}$$

$$= \sum_{\mathbf{z}} q(\mathbf{z}|\mathbf{x}) \log p(\mathbf{x}, \mathbf{z}|\theta) - \sum_{\mathbf{z}} q(\mathbf{z}|\mathbf{x}) \log q(\mathbf{z}|\mathbf{x})$$

$$= \ell_q(\theta; \mathbf{x}) + \mathcal{H}(q)$$

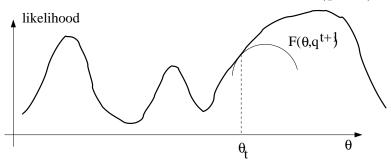
(this is where its name comes from)

- The first term is the expected complete log likelihood (energy) and the second term, which does not depend on  $\theta$ , is the entropy.
- ullet Thus, in the M-step, maximizing with respect to heta for fixed q we only need to consider the first term:

$$\theta^{t+1} = \operatorname{argmax}_{\theta} \ell_q(\theta; \mathbf{x}) = \operatorname{argmax}_{\theta} \sum_{\mathbf{z}} q(\mathbf{z} | \mathbf{x}) \log p(\mathbf{x}, \mathbf{z} | \theta)$$

## EM CONSTRUCTS SEQUENTIAL CONVEX LOWER BOUNDS

• Consider the likelihood function and the function  $F(q^{t+1},\cdot)$ .



#### E-STEP: INFERRING LATENT POSTERIOR

 $\bullet$  Claim: the optimim setting of q in the E-step is:

$$q^{t+1} = p(\mathbf{z}|\mathbf{x}, \theta^t)$$

- This is the posterior distribution over the latent variables given the data and the parameters. Often we need this at test time anyway (e.g. to perform classification).
- Proof (easy): this setting saturates the bound  $\ell(\theta; \mathbf{x}) \geq F(q, \theta)$

$$F(p(\mathbf{z}|\mathbf{x}, \theta^t), \theta^t) = \sum_{\mathbf{z}} p(\mathbf{z}|\mathbf{x}, \theta^t) \log \frac{p(\mathbf{z}|\mathbf{x}, \theta^t) p(\mathbf{x}|\theta^t)}{p(\mathbf{z}|\mathbf{x}, \theta^t)}$$
$$= \sum_{\mathbf{z}} p(\mathbf{z}|\mathbf{x}, \theta^t) \log p(\mathbf{x}|\theta^t)$$
$$= \log p(\mathbf{x}|\theta^t) \sum_{\mathbf{z}} p(\mathbf{z}|\mathbf{x}, \theta^t)$$
$$= \ell(\theta; \mathbf{x}) \cdot 1$$

• Can also show this result using variational calculus or the fact that  $\ell(\theta) - F(q, \theta) = \mathrm{KL}[q||p(\mathbf{z}|\mathbf{x}, \theta)]$ 

## RECAP: EM ALGORITHM

- A way of maximizing likelihood function for latent variable models. Finds ML parameters when the original (hard) problem can be broken up into two (easy) pieces:
- 1. Estimate some "missing" or "unobserved" data from observed data and current parameters.
- 2. Using this "complete" data, find the maximum likelihood parameter estimates.
- Alternate between filling in the latent variables using our best guess (posterior) and updating the paramters based on this guess:

E-step: 
$$q^{t+1} = p(\mathbf{z}|\mathbf{x}, \theta^t)$$
  
M-step:  $\theta^{t+1} = \operatorname{argmax}_{\theta} \sum_{\mathbf{z}} q(\mathbf{z}|\mathbf{x}) \log p(\mathbf{x}, \mathbf{z}|\theta)$ 

• In the M-step we optimize a lower bound on the likelihood. In the E-step we close the gap, making bound=likelihood.

ullet Recall: a mixture of K Gaussians:

$$p(\mathbf{x}|\theta) = \sum_{k} \alpha_{k} \mathcal{N}(\mathbf{x}|\mu_{k}, \Sigma_{k})$$
$$\ell(\theta; \mathcal{D}) = \sum_{n} \log \sum_{k} \alpha_{k} \mathcal{N}(\mathbf{x}^{n}|\mu_{k}, \Sigma_{k})$$

• Learning with EM algorithm:

$$\begin{split} \mathbf{E} - \mathbf{step} : \qquad p_{kn}^t &= \mathcal{N}(\mathbf{x}^n | \mu_k^t, \Sigma_k^t) \\ q_{kn}^{t+1} &= p(z \!=\! k | \mathbf{x}^n, \theta^t) = \frac{\alpha_k^t p_{kn}^t}{\sum_j \alpha_j^t p_{kn}^t} \\ \mathbf{M} - \mathbf{step} : \qquad \mu_k^{t+1} &= \frac{\sum_n q_{kn}^{t+1} \mathbf{x}^n}{\sum_n q_{kn}^{t+1}} \\ \Sigma_n q_{kn}^{t+1} &= \frac{\sum_n q_{kn}^{t+1} (\mathbf{x}^n - \mu_k^{t+1}) (\mathbf{x}^n - \mu_k^{t+1})^\top}{\sum_n q_{kn}^{t+1}} \\ \alpha_k^{t+1} &= \frac{1}{M} \sum_n q_{kn}^{t+1} \end{split}$$

### DERIVATION OF M-STEP

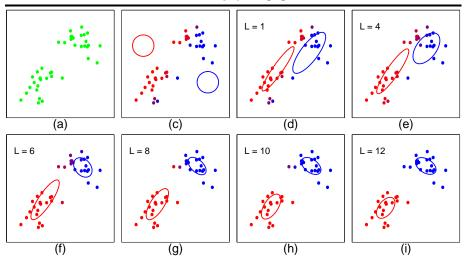
• Expected complete log likelihood  $\ell_q(\theta; \mathcal{D})$ :

$$\sum_{n} \sum_{k} q_{kn} \left[ \log \alpha_k - \frac{1}{2} (\mathbf{x}^n - \mu_k^{t+1})^{\top} \Sigma_k^{-1} (\mathbf{x}^n - \mu_k^{t+1}) - \frac{1}{2} \log |2\pi \Sigma_k| \right]$$

 $\bullet$  For fixed q we can optimize the parameters:

$$\begin{split} \frac{\partial \ell_q}{\partial \mu_k} &= \Sigma_k^{-1} \sum_n q_{kn}(\mathbf{x}^n - \mu_k) \\ \frac{\partial \ell_q}{\partial \Sigma_k^{-1}} &= \frac{1}{2} \sum_n q_{kn} \left[ \Sigma_k^\top - (\mathbf{x}^n - \mu_k^{t+1})(\mathbf{x}^n - \mu_k^{t+1})^\top \right] \\ \frac{\partial \ell_q}{\partial \alpha_k} &= \frac{1}{\alpha_k} \sum_n q_{kn} - \lambda \qquad (\lambda = M) \end{split}$$

• Fact:  $\frac{\partial \log |A^{-1}|}{\partial A^{-1}} = A^{\top}$  and  $\frac{\partial \mathbf{x}^{\top} A \mathbf{x}}{\partial A} = \mathbf{x} \mathbf{x}^{\top}$ 



### Compare: K-means

- The EM algorithm for mixtures of Gaussians is just like a soft version of the K-means algorithm.
- In the K-means "E-step" we do hard assignment:

$$c_n^{t+1} = \operatorname{argmin}_k (\mathbf{x}^n - \mu_k^t)^\top \Sigma_k^{-1} (\mathbf{x}^n - \mu_k^t)$$

• In the K-means "M-step" we update the means as the weighted sum of the data, but now the weights are 0 or 1:

$$\mu_k^{t+1} = \frac{\sum_n [c_k^{t+1} = n] \mathbf{x}^n}{\sum_n [c_k^{t+1} = n]}$$





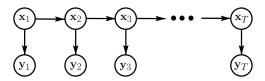








### REMINDER: HMM GRAPHICAL MODEL



• Hidden states  $\{x_t\}$ , outputs  $\{y_t\}$  Joint probability factorizes:

$$P(\{\mathbf{x}\}, \{\mathbf{y}\}) = \prod_{t=1}^{T} P(x_t | \mathbf{x}_{t-1}) P(\mathbf{y}_t | x_t)$$
$$= \pi_{\mathbf{x}_1} \prod_{t=1}^{T-1} S_{x_t, x_{t+1}} \prod_{t=1}^{T} A_{x_t}(\mathbf{y}_t)$$

• We saw efficient recursions for computing

$$L = \mathsf{P}(\{\mathbf{y}\}) = \sum_{\{\mathbf{x}\}} \mathsf{P}(\{\mathbf{x}\}, \{\mathbf{y}\}) \text{ and } \gamma_i(t) = \mathsf{P}(x_t = i | \{\mathbf{y}\}).$$

### PARAMETER ESTIMATION USING EM

 $\bullet$   $S_{ij}$  are transition probs; state j has output distribution  $B_i(\mathbf{y})$ 

$$\begin{aligned} \mathsf{P}(x_{t+1} = j | x_t = i) &= S_{ij} & \mathsf{P}(x_1 = j) &= \pi_j \\ \mathsf{P}(\mathbf{y}_t = y | x_t = j) &= B_j(y) \end{aligned}$$

• Complete log likelihood:

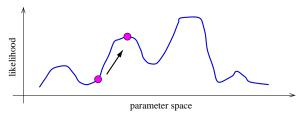
$$\begin{split} \log p(x,y) &= \log \{ \pi_{\mathbf{x}_1} \prod_{t=1}^{T-1} S_{x_t, x_{t+1}} \prod_{t=1}^{T} B_{x_t}(\mathbf{y}_t) \} \\ &= \log \{ \prod_i \pi_i^{[\mathbf{x}_1^i]} \prod_{t=1}^{T-1} \prod_{ij} S_{ij}^{[x_t^i, x_{t+1}^j]} \prod_{t=1}^{T} \prod_k B_k(\mathbf{y}_t)^{[\mathbf{x}_t^k]} \} \\ &= \sum_i [\mathbf{x}_1^i] \log \pi_i + \sum_{t=1}^{T-1} \sum_{ij} [x_t^i, x_{t+1}^j] \log S_{ij} + \sum_{t=1}^{T} \sum_k [x_t^k] \log B_k(\mathbf{y}_t) \end{split}$$

where the indicator  $[x_t^i] = 1$  if  $x_t = i$  and 0 otherwise

• For EM, we need to compute the expected complete log likelihood.

### BAUM-WELCH ALGORITHM: EM TRAINING

- 1. Intuition: if only we *knew* the true state path then ML parameter estimation would be trivial (MM1 on x, conditional on y).
- 2. But: can estimate state path using inference recursions.
- 3. Baum-Welch algorithm (special case of EM): estimate the states, then compute params, then re-estimate states, and so on . . .
- 4. This works and we can prove that it always improves likelihood.
- 5. However: finding the ML parameters is NP complete, so initial conditions matter a lot and convergence is hard to tell.



## STATE EXPECTATIONS REQUIRED FROM THE E-STEP

• The expected complete log likelihood requires

$$\gamma_i(t) = <[x_t^i]> \quad ext{ and } \quad \xi_{ij}(t) = <[x_t^i, x_{t+1}^j]>$$

• So in the E-step we need to compute both

$$\gamma_i(t) = p(x_t = i | \{ \mathbf{y} \}) \text{ and } \xi_{ij}(t) = p(x_t = i, x_{t+1} = j | \{ \mathbf{y} \}).$$

• We can use the forwards-backwards (Shafer-Shenoy) or Lauritzen-Spiegelhalter algorithms.

# M-STEP: NEW PARAMETERS ARE JUST RATIOS OF FREQUENCY COUNTS

• Initial state distribution: expected #times in state i at time 1:

$$\hat{\pi}_i = \gamma_i(1)$$

• Expected #transitions from state i to j which begin at time t:

$$\xi_{ij}(t) = \alpha_i(t) S_{ij} B_j(\mathbf{y}_{t+1}) \beta_j(t+1) / L$$

so the estimated transition probabilities are:

$$\hat{S}_{ij} = \sum_{t=1}^{T-1} \xi_{ij}(t) / \sum_{t=1}^{T-1} \gamma_i(t)$$

• The output distributions are the expected number of times we observe a particular symbol in a particular state:

$$\hat{B}_{j}(y) = \sum_{t: \mathbf{y}_{t} = y} \gamma_{j}(t) / \sum_{t=1}^{T} \gamma_{j}(t)$$

#### EM FOR GENERAL BNS

```
while not converged  // \text{ E-step}  for each node i  ESS_i = 0 \text{ }// \text{ reset expected sufficient statistics}  for each case m do inference with e(m) for each node i  ESS_i + = SS(P(X_i, X_{\pi_i} | e_m))   // \text{ M-step}  for each node i  \theta_i := MLE(ESS_i)
```

#### HMM PRACTICALITIES

- Multiple observation sequences: can be dealt with by averaging numerators and averaging denominators in the ratios given above.
- Initialization: mixtures of Naive Bayes or mixtures of Gaussians for the output (observation) models, left-to-right for the transition matrix (if appropriate).
- Numerical scaling: the probability values  $P(X_t, y_{1:t})$  can get very small, so normalize to get  $P(X_t|y_{1:t})$  or use logsum trick.

## PARTIALLY HIDDEN DATA

- Of course, we can learn when there are missing (hidden) variables on some cases and not on others.
- In this case the cost function was:

$$\ell(\theta; \mathcal{D}) = \sum_{\text{complete}} \log p(\mathbf{x}^c, \mathbf{y}^c | \theta) + \sum_{\text{missing}} \log \sum_{\mathbf{y}} \log p(\mathbf{x}^m, \mathbf{y} | \theta)$$

- Now you can think of this in a new way: in the E-step we estimate the hidden variables on the incomplete cases only.
- The M-step optimizes the log likelihood on the complete data plus the expected likelihood on the incomplete data using the E-step.

### EM Variants

- Sparse EM:
- Do not recompute exactly the posterior probability on each data point under all models, because it is almost zero. Instead keep an "active list" which you update every once in a while.
- Generalized (Incomplete) EM: It might be hard to find the ML parameters in the M-step, even given the completed data. We can still make progress by doing an M-step that improves the likelihood a bit (e.g. gradient step).

## A REPORT CARD FOR EM

- Some good things about EM:
  - no learning rate (step-size) parameter
  - automatically enforces parameter constraints
  - very fast for low dimensions
  - each iteration guaranteed to improve likelihood
- Some bad things about EM:
  - can get stuck in local minima
  - can be slower than conjugate gradient (especially near convergence)
  - requires expensive inference step
  - is a maximum likelihood/MAP method